



2020-2021 Annual Report

To the Board of County Commissioners of Miami-Dade County

December 2021



Mission:

The Children's Trust partners with the community to plan, advocate for and fund strategic investments that improve the lives of all children and families in Miami-Dade County.

BOARD OF DIRECTORS

Kenneth C. Hoffman (Chair)
Pam Hollingsworth (Vice-Chair)
Mark A. Trowbridge (Treasurer)

Karen Weller (Secretary) Edward Abraham, M.D. Magaly Abrahante, Ed.D.

Laura Adams

Matthew Arsenault Daniel Bagner, Ph.D.

Hon. Dorothy Bendross-Mindingall, Ph.D.

Hon. Danielle Cohen Higgins

Constance Collins
Morris Copeland

Victor E. Diaz-Herman

Mary Donworth Richard P. Dunn II

Hon. Juan Fernandez Barquin

Gilda Ferradaz

Lourdes P. Gimenez

Nicole Gomez

Valrose Graham

Mindy Grimes-Festge

Malou C. Harrison, Ph.D.

Nelson Hincapie

Tiombe Bisa Kendrick-Dunn, Ed.D.

Marissa Leichter

Alexandra Martin

Annie R. Neasman

Hon. Orlando Prescott

Javier Reyes

Hon. Isaac Salver

Sandra West

David Lawrence Jr. (Founding Chair)

James R. Haj (President & CEO)

INTRODUCTION	2
Year in review	2
2021-2022 budget & millage rate	5
THRIVE BY 5: EARLY CHILDHOOD DEVELOPMENT	6
Early child care quality improvement	
Early child care access for those in need	
Developmental screening, assessment & early intervention	
Community research partnerships	
YOUTH DEVELOPMENT	
K-5th grade after-school programs & summer camps	
6-12th grade after-school programs & summer camps	
Funder collaboration	12
HEALTH & WELLNESS	14
School-based health	
Vision follow-up services	16
Oral health training & preventative services	16
Food & nutrition services	17
Benefits enrollment	17
Injury prevention education	18
PARENTING	19
Continuum of care	20
Universal services (website, newsletter, Parent Club & early literacy)	
Selective services (parenting education & home visiting)	
Indicated services (family behavioral health)	
FAMILY & NEIGHBORHOOD SUPPORTS	23
Family & neighborhood support partnerships	
211 helpline	
Family & neighborhood collaborations	
SPECIAL POPULATIONS	
Children with disabilities	
Children impacted by poverty	
COMMUNITY AWARENESS & ADVOCACY	
Promote public policy, advocacy & legislative agenda	
Public awareness & program promotion	31
Promote citizen engagement & leadership	
Funder collaboration initiatives	33
PROGRAM & PROFESSIONAL DEVELOPMENT	36
Trust Academy: Supports for quality program implementation	37
Program evaluation & community research	38
Innovation fund	40
ADDITIONAL INFORMATION	42
Funded service providers	
Map of funded program sites	
Headline community results & indicators	
End notes	

The Children's Trust submits this annual report in the statutory format to the Board of County Commissioners of Miami-Dade County to summarize our goals and activities in accordance with Section 2-1525(e) of the Miami-Dade County Code for fiscal year 2020-2021. The programs, objectives and activities of The Children's Trust are consistent with the goals established by Section 125.901, Florida Statutes, to:

primary investment areas as highlighted throughout this report.

Leading into last summer, our providers focused on a return to in-person programming ahead of our back-toschool efforts, while The Children's Trust staff began returning to the physical office environment after 18 months of primarily working remotely. To support our funded agencies in their return to in-person services,

The Children's Trust's summer camps served more than 14,000 children and youth, and prior to the start we held a massive book and personal protective equipment (PPE) drive-thru event to and learning. The event was a rousing books and over a million PPE items to nearly 250 providers. Summer programs and other activities focused on literacy and other supports to counteract learning loss resulting from the "COVID-19 slide," such as those highlighted below.

• A new and innovative summer

partnership with Miami-Dade County

Public Schools, Summer 305, brought

tutoring and teaching in reading, math

more than 400 certified teachers

to our 300+ summer camp sites for

and other subjects to help get them

back on track ahead of the school

Provide and maintain preventive, developmental and other services for all children's general welfare. Collect information and statistical

data as well as to conduct

research helpful to determining

the needs of children in the county.

The Children's Trust maintained a high level of provider engagement and communication, utilizing on-the-ground input to guide our decision making and co-develop 150 modified summer service plans. We held numerous virtual provider meetings over the year, hosting hundreds of provider staff members at each. Additionally, last year we launched an annual



Consult and coordinate with other agencies dedicated to the welfare of children to prevent overlapping services and to fill critical gaps.

> • The Summer Battle of the Books literary challenge was a 6-week event filled with activities, special guests and more that prompted kids to read in a quest to be crowned the ultimate "Book Battle Warrior" at

provider survey to guide improvements to professional development supports and resources, and we received more than 1,500 staff responses. We recently held two information, input and networking sessions about upcoming initiatives to be solicited in early 2022,

The lives of children and families in Miami-Dade County are getting back on track, and The Children's Trust has helped ease the transition to new realities caused by COVID-19. Throughout the 2020-2021 fiscal year, we supported providers and the families they serve with a bridge from the uncertainty of the pandemic to a return to practices that help our children develop in the best possible ways. Our community investments made through 343 contracts with 184 agencies, as well as numerous service agreements with community partners (see funded service provider list and map), continued to exhibit remarkable flexibility, creativity and compassion in support of children and families during the establishment of a "new normal." With the board's continued strategic and funding guidance, The Children's Trust has maintained and expanded programming support across our



stakeholders engaged with us and with

one another.

summer campers and others in the community received the books that were distributed to our providers, who facilitated activities culminating in more than 800 children participating in the Book Battle finale.

- Last year, we released and awarded funding for an Afterschool Meals Program Food Sponsor to offer healthy beverages, snacks and lunches in our youth development programs.
- The sixth year of the Summer Youth Internship Program (SYIP), funded by The Children's Trust, CareerSource South Florida and Miami-Dade County, and managed by Miami-Dade County Public Schools (M-DCPS), engaged more than 2,300 high school students in a 150-hour paid summer work experience. Threequarters of participating students qualified for free/reduced-price lunch and 13 percent were youth with disabilities. Student interns from high schools across the county worked over 300,000 collective hours at 655 organizations and companies.
- Developed through our Miami-Dade Campaign for Grade-Level Reading, READy, Set, Go Miami! delivered more than 50 early literacy workshops in English, Spanish and Haitian Creole throughout the month of May to build upon what families are doing to support early learning at home for children under 5. Through this initiative, 2,000 meals and 500 literacy-focused goody bags were distributed.
- The Children's Trust Book Club, expanded to all children birth to 5 in 2020, almost doubling its membership its membership over the past year to nearly 40,000. Book Club members receive a new book for free by mail every month in English or Spanish, along with a reading guide for parents with activities, information

and suggestions on how to share the book with their children. Our Book Club partnership with Miami-Dade County's Community Action and Human Services' Head Start programs won the Edward Zigler Innovation Award at the state and regional levels.



Late last year, The Children's Trust lined up a series of presentations and discussions as part of our Ad Hoc Early Childhood Committee held in early November, where key stakeholders and industry experts shared the latest data, trends and needs related to early childhood programming and policy at the federal, state and local levels. The intent of the meeting was to ensure alignment of strategies and resources, so all are working collectively and utilizing accurate data to help ensure families have access to high-quality child care options. Presenting organizations included the Federal Reserve Bank of Atlanta. Florida Chamber of Commerce. the Florida Children's Council, the University of Florida Anita Zucker Center for Excellence in Early Childhood Studies, and the Miami-Dade IDEAS Consortium for Children. Miami-Dade

Mayor Daniella Levine Cava also joined the meeting, voicing her support.

Last year, we released and awarded funding for a new set of Early Childhood Community Research Partnership Demonstration projects. In early November, we held a results summit to hear about the inaugural group of seven demonstration projects that were funded by The Children's Trust from 2017-2021.

The Children's Trust Thrive by 5 Quality Improvement System (QIS) efforts have received state and national-level recognition of our innovative and equityfocused approach to improving the quality and availability of high-quality early learning programs for young children who need them most. Our work was recently featured as three Trust staff members presented with national experts in a Build Initiative webinar (see https://bit.ly/Build-Initiative). In addition, collaboration within our Miami-Dade IDEAS (Integrating Data for Effectiveness Across Systems) Consortium for Children partnership led to the University of Miami and University of Florida being awarded a Robert Wood Johnson Foundation equityfocused policy research grant to examine access to early learning resources and family supports in Miami-Dade County by evaluating our QIS efforts. Much of the QIS success rests on the partnership with providers through our Early Learning Provider Advisory Group. Last year, The Children's Trust hosted a Thrive by 5 Professional Development Summit in partnership with Miami Dade College, Florida International University, Barry University, the Early Learning Coalition of Miami-Dade/Monroe, Miami-Dade County and the Children's Forum. The summit exposed early learning educators to various career pathways, expert panels and informational sessions about supports available in our community.

The Children's Trust remains committed to increased Racial Equity, Diversity and Inclusion (REDI) and Social and Emotional Wellness (SEW) across our work at the board, staff, funded program, and community levels as part of our organization's overall vision and mission. As longstanding issues of concern, our board's Racial Equity and Social Justice Committee directed staff and expert consultants to hold a series of community listening sessions in November and December of 2020, which the board discussed further at its February 2021 retreat. With this multifaceted input, we began development of a multi-year REDI/SEW implementation plan last spring. Core elements are centered around engagement and systems planning, building capacity, institutional change, and sustainability. As part of our ongoing REDI/SEW efforts in 2020-2021, The Children's Trust accomplished the following.

- Last October, the board approved \$1 million in new funding to support interwoven REDI/SEW awareness and training efforts to strengthen provider and staff professional development regarding mental health, trauma, SEW and REDI.
- During board priority setting and budget planning, the board endorsed a \$4 million increase in the new funding cycle for Family and Neighborhood Support Partnerships starting in October 2022, to ensure children's basic needs are met as a foundational requirement for success.
- Trust staff in programs, communications and community engagement strive to ensure ongoing communication with currently funded providers and other community agencies and stakeholders to increase awareness about the work and investments of The Children's Trust and how the work is accomplished through our policies and procedures.

- The Children's Trust research staff, with the support of expert consultation, carried out in-depth reviews of our competitive solicitation grant content and processes to ensure a more REDI-sensitive approach. Several solicitations over the past year have specifically prioritized funding for proposals that incorporated a REDI/SEW focus.
- We have built the internal capacity of Trust staff through a series of facilitated REDI peer learning and training activities, such as the YWCA 21 Day Challenge and programming facilitated by Bridge Builders 305.
- Together with several other South Florida funders, we established the Paradise Found Network to learn and share about how to address racial inequities and social injustices within our community more intentionally.

The Children's Trust Family Expo event returned after a year's hiatus due to the pandemic. Conscious of the need to reach out to communities and meet families where they are, the Family Expo was held at four different outdoor locations around the county in Cutler Bay, Doral, Downtown Miami and Miami Gardens, with nearly 5,000 people attending.

Last year's Florida Legislative Session was one of our most successful, with all our priority items receiving approval, including bills that addressed poverty, early learning and juvenile justice. We



are also local partners with Miami-Dade County in connection with Mayor Daniella Levine Cava's Peace and Prosperity Plan. The Plan incorporates two of our long-funded programs: the Summer Youth Internship Program and the Fit2Lead program. Additionally, in response to the tragedy of the collapse of the Champlain Towers South condo building in Surfside, The Children's Trust activated a crisis support webpage to connect the community with our funded programs offering crisis, trauma and mental health supports.

For the ninth consecutive year, and consistent with The Children's Trust's history of quality and sound financial practices, our Annual Comprehensive Financial Report (ACFR) as of September 30, 2020, was yet again awarded the Government Finance

Officers Association (GFOA) Certificate of Achievement for Excellence in Financial Reporting.

Spending over the past year has been in line with the board's priorities and the approved budget. Youth development remains our largest investment area, followed by early childhood programs, health and wellness, and parenting. The Children's Trust will continue to fund an expansive and high-quality portfolio of prevention and early intervention programs for all children, and especially for those at greater risk due to family and community conditions. We continue our commitment, both in number and quality, to the full participation

of children with special needs in all programs we fund.

The Children's Trust 2020-2021 Management Letter and Audited Financial Report will be submitted to the Board of County Commissioners upon completion, by April 15, 2022.

2021-2022 BUDGET & MILLAGE RATE

The approved 2021-2022 budget includes total operating expenditures of \$178.7 million, the largest operating budget in Trust history, and total ad valorem tax revenues of approximately \$161.5 million. Since the start of the funding cycle for most major initiatives, beginning with fiscal year 2018-2019, The Children's Trust committed an

additional \$40.8 million annually, and \$176.5 million over the five-year cycle, in additional funds earmarked for program services for the fiscal years 2019-2023. This five-year commitment continues to emphasize the importance of program spending that provides critical services for children and families in our community. The 2021-2022 millage rate of 0.5000 mills will ensure continuity and expansion of critical program services. The median taxable value for residential property with a \$50,000 homestead exemption for the 2021-2022 tax year is \$61.48. The 2021-2022 budget reflects management expenses of 6.2 percent of total expenses.

BUDGET BY PRIORITY INVESTMENT AREA

DESCRIPTION	2020-21 BUDGETED 2021-22 BU EXPENDITURES EXPENDI		PERCENTAGE DIFFERENCE	
SUSTAIN & EXPAND DIRECT SERVICES				
Parenting	19,661,000 20,123,000		2.35%	
Thrive by 5 (early childhood development)	33,841,017	35,841,017	5.91%	
Youth development	59,828,817	61,178,817	2.26%	
Health & wellness	21,079,306	21,479,306	1.90%	
Family & neighborhood supports	11,988,108	11,988,108	-	
TOTAL SUSTAIN & EXPAND DIRECT SERVICES	\$146,398,248	\$150,610,248	2.88%	
COMMUNITY AWARENESS & ADVOCACY				
Promote public policy & legislative agendas	215,300	215,300	-	
Public awareness & program promotion	2,969,000	2,969,000	-	
Promote citizen engagement & leadership	1,115,000	1.115,000	-	
Cross-funder collaboration	1,735,000	1,735,000	-	
TOTAL COMMUNITY AWARENESS & ADVOCACY	\$6,034,300	\$6,034,300		
PROGRAM & PROFESSIONAL DEVELOPMENT				
Supports for quality program implementation	3,100,000	3,100,000	-	
Information technology	950,000	950,000		
Program evaluation & community research	500,000	500,000		
Innovation fund	1,250,000	1,250,000		
TOTAL PROGRAM & PROFESSIONAL DEVELOPMENT	\$5,800,000	\$5,800,000		
ADMINISTRATION & NON-OPERATING EXPENDITURES				
Management of The Children's Trust	10,763,703	11.118,889	3.30%	
Non-operating expenditures	4,600,000	5,100,000	10.87%	
TOTAL ADMINISTRATION & NON-OPERATING EXPENDITURES	\$15,363,703	\$16,218,889	5.57%	
тс	OTAL \$173,596,251	\$178,663,437	2.92%	

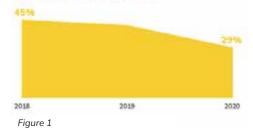


"The Excel Kids Academy (one of The Trust's Thrive by 5-funded learning centers) has been a blessing to me. Prior to enrolling my kids in the school, I was on the verge of quitting my job. I would be working just to put my kids in child care, and it was not feasible. It was like God answering my prayers. My kids were very sheltered and had anxiety around other people but it's amazing to see the change. I see the difference in their learning every day. They show me what they are learning – how to spell their names, match letters, they know their colors and counting from 1 to 10."


Sheila Matthew, mother of Alana, 2, and Alayna, 1, who each receive a Children's Trust child care scholarship to attend Excel Kids Academy School, a Thrive by 5 funded program.

School readiness is about children, families, early learning environments, schools and communities. For children to build capabilities across key developmental domains, such as health, physical, cognitive, socialemotional and approaches to learning, families must be ready to support their children's learning, and schools must be ready to meet the needs of all children.

The percentage of children in Miami-Dade County arriving at kindergarten without dropped to 29% in 2020, but this is not representative of all kindergarteners because 7,215 fewer were assessed than in 2019, likely due to the assessment only being collected in-person.



The Children's Trust invests nearly \$48 million in a continuum of supports for early childhood development and school readiness. We do so because of the urgency and importance of early brain development and its impact on later life success.



Our Thrive by 5 strategies focus on: improving the quality of early childhood education programs; increasing access to these programs for families with the greatest needs; and encouraging developmental screening, assessment, and when needed, early intervention. Some additional investments described in other sections (like parenting, home

visiting, early literacy supports and early childhood health services) are also considered part of Thrive by 5's continuum of services.

For every 51 invested in quality early childhood education, there is a to \$17 return on investment.

Figure 3

EARLY CHILD CARE QUALITY IMPROVEMENT

The Children's Trust Thrive by 5 Early Learning Quality Improvement System (QIS) is an integrated system of supports for children, teachers and provider agencies that work together to bring value that is greater than the sum of its individual components. The QIS continues to be grounded on principles of equity that aim to drive access to higher quality services for children living in poverty to promote healthy development. The work is guided by ongoing input from our Early Learning Provider Advisory Group, as well as prior evaluation and board policy guidance. Last year, the Thrive by 5 QIS was recognized for helping to stabilize Miami-Dade's early child care market and high-quality early learning unlike any other area of the state during the pandemic.

UNIVERSAL WORKFORCE **SUPPORTS**

Early learning teachers from more than 1,200 Miami-Dade licensed child care providers have access to salary wage supplements through the Early Childhood Educator INCENTIVE\$ Florida Project, where last year the median educator award was \$1,350, an increase of \$225 from the previous year.

With limited federal supports, preexisting tight budgets and impacts from the COVID-19 pandemic, the

salary supplement program is crucial to supporting the early learning workforce. Turnover among recipients was only 12 percent, compared with national average annual turnover rates for child care staff of 30 percent.

using professional development supports have an associate degree or higher, an 8% increase since 2018.

Early child care directors and teaching staff can also access career advising services, professional development trainings and formal educational scholarships. There are a wide range of bilingual opportunities available, including college credit earning courses and continuing education unit (CEU)bearing trainings. As of August, 3,839 educators across the county benefited from these professional development supports.

The median hourly wage for teachers in the quality improvement system is significantly less than the hourly living wage in Miami-Dade County.

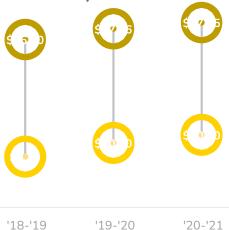


Figure 4

QUALITY IMPROVEMENT SYSTEM PROVIDER SUPPORTS



312 programs participated.



These programs served an estimated 26,332 children.

For the 2020-21 fiscal year, 312 licensed child care programs participated in the QIS, a 13 percent increase from the prior year. Providers must meet all the following criteria:

- 30+ percent of children under age 6 receive a Florida School Readiness Program subsidy.
- 2. Located in a high poverty area.
- 3. Provide services for infants and toddlers.

Tiered Payment Differentials: With tight budgets and uncertain funding, many early learning programs find investment in quality improvements difficult. Thrive by 5 QIS adds financial incentives to support high-quality services. Programs are categorized into quality tiers, from one to five (lowest to highest quality), based on the Classroom Assessment Scoring System (CLASS®) measuring teacher-child interactions.

Programs at tiers two and above receive payment differentials for all children ages birth to 5 years attending their program (not only those receiving school readiness subsidies). Tiered

payments range from three to 15 percent to incentivize programs to reach and sustain higher levels of quality.

Mental Health Consultation: The QIS strives to support child social and emotional development by improving early care providers' capacity to address mental health needs and challenging behaviors. Infant and early childhood mental health services, administered through the Jump Start Early Childhood Consultation program, are based on the nationally recognized Georgetown University model for providing support in school-based settings. Services are tailored to the needs of early learning program directors, teaching staff and children. Last year, 284 programs were served with an average of 20 consultation hours per classroom, and there were 1.201 sessions held with children and families.

Teaching Strategies Gold®: Supports are critical to ensure the appropriate use of formative child assessment to individualize learning environments, a key element of high quality.

Technical assistance for educators and administrators connects standards with curriculum to facilitate and document children's learning. Participants learn to collect, analyze and use the industry-standard GOLD® assessment system to evaluate child knowledge, skills and dispositions through coaching, mentoring and communities of

practice. Child care staff communicate with families through a feedback loop to demonstrate child progress and K-readiness. Last year, 55 programs participated, including 363 educators and administrators serving 2,193 children.

EARLY CHILD CARE ACCESS FOR THOSE IN NEED

In addition to improving child care quality, there is a great need in our community to increase the actual number of available high-quality early learning slots. To support this goal, The Children's Trust matches funding through community partners for the federal Early Head Start Child Care Partnership (EHS-CCP) and Florida's School Readiness Program Match. These child care program slots are filled by children living in or near poverty, children with disabilities, children of farm workers and children at-risk of neglect and abuse. Programs also support labor force participation among parents. When families are financially secure, this improves childhood experiences at home and promotes school readiness.

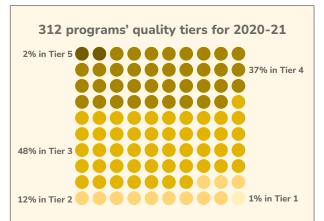


\$3.6 million from The Children's Trust leverages \$28.1 million in federal funding for 3,214 additional high-quality child care slots for low income infants and toddlers.

In addition, Thrive by 5 offers child care scholarships for families who exceed federal school readiness subsidy eligibility (which is up to 150 percent of federal poverty levels) but still cannot afford the high cost of quality child care, for families up to 300 percent of federal poverty levels. Scholarships must be utilized at high-quality, tier four or five Thrive by 5 programs. In turn, these programs benefit from increased enrollment and are encouraged to sustain their high levels of quality.



905 child care scholarships paid last year.



DEVELOPMENTAL SCREENING, ASSESSMENT & EARLY INTERVENTION

Early detection and intervention are critical to put young children on their best developmental trajectory to reaching their full potential.

UNIVERSAL SCREENING

Developmental screening and referral (as needed) are available through child care programs, as well as in all Trust-funded early childhood parenting and home visiting programs. These complement the screening systems in place through the Early Learning Coalition Warm Line, Early Steps, and the Florida Diagnostic & Learning Resources System (FDLRS). Last year, 17 funded programs conducted nearly 5,000 screenings, with 54 percent identifying a follow-up need.

AUTISM ASSESSMENT

Diagnostic evaluations are conducted by specialized clinicians for children who present behaviors suggestive of an autism spectrum disorder (ASD). Results support school placement, interventions and/or specialized learning environments. Last year, 95 percent of the 85 children assessed were diagnosed with ASD.

EARLY DISCOVERY

This program fills the gap in providing care coordination and early intervention services for children with mild developmental delays who do not meet state-defined criteria to receive early intervention services through the Individuals with Disabilities Education Act (IDEA), part B or C. Last year, 415 children were served with an average of 12 sessions, and 90 percent of surveyed participants who later enrolled in public schools did not need special education placement.



EARLY INTERVENTION SUMMER CAMPS

Many young children who qualify for intensive early intervention programming through IDEA are only provided with school-year services. Young children are especially at-risk of losing progress during the summer. Specialized summer camps use evidence-based curricula to develop motor, cognitive, language, literacy, social, emotional, physical and self-care skills. The aim is for children to maintain or improve their developmental skills, achieve school readiness, and develop their full potential. Eight programs served 585 children, for an average of 23 summer camp sessions per child, offering a combination of in-person and virtual services.

COMMUNITY RESEARCH PARTNERSHIPS

Community-based organizations and researchers partner to implement and evaluate evidence-based and promising early childhood interventions for high-need children and their families. Demonstration project results contribute to the field of learning about what works within our diverse Miami-Dade community, as well as inform other funders about successful services that warrant continuation or scaling. Seven projects wrapped up last year and evaluated early child care social-emotional learning supports for teachers and children; early literacy and school readiness supports in Pre-K classrooms; early childhood inclusion care for children with visual impairment; and therapeutic parent child interventions for families experiencing homelessness. They served 1,591 children. 148 teachers and 400 parents across 50 sites. Research results across projects have been presented at various national professional conferences, and several papers are being prepared for peer-reviewed publication.





YOUTH DEVELOPMENT

The Children's Trust makes its largest investment, more than \$61 million, in youth development programs for school-age children and youth to have enriching after-school and summer experiences that are accessible, affordable and inclusive. Quality youth programs can increase school attendance, improve academic performance, decrease risky behaviors, prevent summer learning loss and support working families.1 Children who participated in after-school programs were more likely to report confidence and school pride, handle anger in appropriate ways, have better school attendance and performance, and develop more positive social identities.²

After a one-week delay in opening, the school year began in the fall with nearly six weeks of virtual learning. During that time, 23 out of 83 (28%) K-5 programs and nearly a third of 6-12 programs provided full-day, in-person supports so that impacted children, youth and families had safe and supervised learning environments. In October, as schools reopened in-person, youth development providers transitioned back to more traditional after-school services, albeit in smaller groups with appropriate social distancing and some options for virtual or hybrid attendance. Throughout programming changes, interactive maps of available services for parents were maintained on The Children's Trust website.

K-5TH GRADE AFTER-SCHOOL PROGRAMS & SUMMER CAMPS

Elementary school children of working parents need high-quality after-school and summer programs. Programs provide academic support, facilitate social skills development, complement school and family supports, and provide safe and supervised environments.

There are significant racial disparities among Miami-Dade 4th graders who are proficient or above on NAEP reading, and the slowly improving trends turned downward slightly last year. White, Non-51% = Hispanic Black Non-... 2009 2015 2017 2019 Nationally, 27% of 4th grade students in large cities were proficient or above on NAEP reading in 2019 Figure 5

> These protective factors have longterm effects on children's quality of life. For example, after-school attendance can improve academic success, homework completion and prevent absenteeism. Summer camps can protect against learning loss (especially in reading), which is often more significant for low-income students and tends to accumulate over time, widening achievement gaps.³

Our programs for grades K-5 use evidence-based practices in reading, fitness, homework completion, as well as social and emotional learning skills, and also provide nutritious food and family involvement activities.

Differentiated literacy instruction supports children who are reading below grade level by providing individualized, small-group instruction. Some programs also specialize in STEM (science, technology, engineering and mathematics), arts, civic engagement and/ or specialized programming for children with disabilities.

Timeframe	Programs	Sites	Children
2020-21 School year	83	177	9,088
2021 Summer	88	173	11,316
Annual Total:*	94	218	16,788

*Annual totals represent unduplicated counts across timeframes. Because some programs, sites and participants are in one or both timeframes, the numbers cannot be added.

The number of 2020-21 after-school participants decreased by almost 4,900 (35%) from the 19-20 school year, due to the impacts of the COVID-19 pandemic related to virtual schooling and social distancing. However, participant numbers in the summer of 2021 increased by about 4,000 (56%) from the summer of 2020, as programs were able to return to primarily inperson camps. Overall, there were about 750 (4%) fewer participants across both timeframes last year compared with the prior year.

Over the course of the school year and summer, participants have improved literacy and fitness outcomes as programs returned to in-person services.



72% of children improved their literacy skills.



73% of children improved their physical fitness.

As programs returned to in-person services, 72 percent of children improved their literacy skills compared to only 68 percent during 19-20, when the pandemic prevented attendance and/or outcome assessment for many. In the 20-21 year, outcomes are improving, and programs are taking steps to help return to pre-pandemic levels when 80 percent of children improved literacy skills in 18-19. After a drop from 79 percent of children improving their physical fitness in 18-19 to only 50 percent in 19-20, last year programs demonstrated improved outcomes, with 73 percent of children improving their physical fitness.

Last summer, our 3rd annual Battle of the Books literary challenge included 6-weeks of activities and special guests that prompted kids to read in a quest to be crowned the ultimate "Book Battle Warrior" at the final virtual competition.

YOUTH DEVELOPMENT

Trust summer campers and others in the community received 16,000 books, and more than 800 participated in the finale. The 2021 Summer Reading Explorers program assessed 1,167 children during the summer before they entered kindergarten, first and second grade at 46 camp sites. They identified 749 as struggling readers who then received small group intervention for an average of 17 sessions over the summer. Sixty-two percent of participants increased reading levels or performed at instructional level or higher, and 35 students were referred for follow-up school-year services.

6-12TH GRADE AFTER-SCHOOL PROGRAMS & SUMMER CAMPS

After-school programs have the potential to support the healthy development of youth in a multitude of ways, including increasing school attendance, improving academic performance, preventing summer learning loss, supporting mental health and decreasing risky behaviors.4 Teens who are supervised when not in school will be less likely to take risks that might get them into trouble. Summer months pose similar risks for disengaged youth. In 2019, 2.3 million youth used alcohol for the first time, half a million smoked cigarettes for the first time, and more than 1.3 million used marijuana for the first time, according to the National Survey on Drug Use and Health.⁵ The hours youth are not supervised or participating in structured activities are not only times of risk, but also times of lost opportunity to develop competencies and skills to succeed in school and life. Youth's constructive use of out-ofschool time has been associated with higher grades, interest in furthering education, positive social development, enhanced self-image, reduced risktaking behavior and absences from school, and better behavior in school.



Figure 6

participation.

Unemployment rates for high school dropouts are 4 times higher than the national average. One dropout can cost society \$292,000 over their lifetime.

Through the youth development 6-12 initiative, a variety of after-school and summer enrichment opportunities are offered focusing on academic success (during the school year), social and emotional learning, and at least one specific additional skill-building opportunity to help youth explore careers and topics of interest as they grow towards adulthood. Specialized programming includes arts, STEM, civic engagement, sports, entrepreneurship and college readiness. In addition, programs offer job training and job coaching during the school year to help students apply for and participate in The Children's Trust paid Summer Youth Internship Program. After-school programs engage youth for a minimum of 50 days and at least 150 hours of participation in the school year. Summer programs engage youth for a minimum of 15 days and at least 90 hours of

Timeframe	Programs	Sites	Youth
2020-21 School year	57	71	3,050
2021 Summer	58	98	3,226
Annual Total:*	74	124	5,518

*Annual totals represent unduplicated counts across timeframes. Because some programs, sites and participants are in one or both timeframes, the numbers cannot be added.

The number of 2020-21 after-school participants decreased by about 1,700 (36%) from the 19-20 school year, due to the impacts of the COVID-19 pandemic related to virtual schooling and social distancing. Participant numbers in the summer of 2021 increased by about 250 (9%) from the summer of 2020, as programs were able to return to primarily in-person camps. Overall, there were about 1,400

(20%) fewer participants across both timeframes last year compared with the prior year.

OUTCOMES

As youth have returned to in-person services, their academic success, entrepreneurship and art skills have improved from the previous year and are close to pre-pandemic numbers.



68% of youth improved their attitudes toward academic success.*



78% of youth improved their entrepreneurship skills.



74% of youth improved their art skills.

*School year only outcome.

Outcomes for attitudes toward academic success, entrepreneurship and art skills improved from 19-20, when in-person supports were not readily available. Outcome results from 2020-21 programs (shown above) are comparable to 18-19 pre-pandemic levels. However, outcome achievement in sports, work and college readiness declined slightly from 18-19. Youth are still returning to in-person services

and some work and college readiness opportunities are less readily available due to staffing shortages and other external factors.

FUNDER COLLABORATION

The Summer Youth Internship Program (SYIP)

is a five-week, work-based learning experience sponsored by The Children's Trust, Miami-Dade County, CareerSource South Florida, EdFed (formerly known as the South Florida Educational Federal Credit Union) and the Foundation for New Education Initiatives. Managed by the Department of Career and Technical Education at Miami-Dade County Public Schools, SYIP provides meaningful paid summer

YOUTH DEVELOPMENT

internships (150 work hours) for high school students (entering 10th to 12th grade, ages 15-18) that offer real-life experience in practical settings with professionals in the community.

In summer 2021, 2,321 students successfully completed internships at 655 companies and organizations; both increases from the prior summer. Student placements are across the county and are supported by teachers who monitor progress over the summer through visits and student assignments. All interns open a credit union savings account where they are paid by direct deposit. Those who complete the internship receive high school credit, with some earning college credit through the dual enrollment program. SYIP has an intentional focus on engaging high-need youth.

Last summer, 13 percent of participants were identified as living with disabilities and three quarters of students qualified for free or reduced-price lunch. Due to the state of the pandemic at the time, students were provided virtual, hybrid and in-person internship opportunities, with more than half opting for an inperson experience.



More than half of the 2,321 interns' work experiences were fully in-person last summer.

Miami-Dade County's Department of Cultural Affairs engages children and youth in cultural arts programs throughout the county. To increase access to the arts, The Children's Trust matches \$1.5 million to the county's \$5.3 million to fund 87 nonprofits that offer cultural arts education and enrichment. Last year, nearly 40,000 children and youth were engaged, with nearly 2,500 in ongoing, intensive arts or science programs.



Miami-Dade County's Public Library System (MDPLS) offers sciencetechnology-engineering-arts-math (STEAM) programming and academic tutoring. The Technobus brings instruction and digital services into the community, providing access to hightech programming, tools and projects in a nurturing environment. Last year, the bus visited 99 stops and engaged 844 children and youth. In addition, MDPLS employs 105 part-time tutors (certified teachers) for small groups of students (K-12) to offer free tutoring in reading, math and science at 27 library sites across the county. Last year, a total of 34,738 tutoring sessions were provided. U.S. Soccer Foundation is a preeminent expert in utilizing soccer as a vehicle to improve health and social outcomes of children in underserved communities. Partners deliver the foundation's Soccer for Success program curriculum at 37 sites throughout Miami-Dade County. The foundation provides funding, materials, equipment, program curriculum and training. The program offers structured physical activity, nutrition education and mentoring. During the 2020-21 school year 2,165 participants were served.



95% of children reported a better attitude toward school.



97% of children believed they have better peer-to-peer relationships.

Big Brothers Big Sisters provides individual and group mentoring to support at-risk youth. This year, 2,804 youth were served, and 93 percent maintained or improved in at least three of the measured outcomes, such as academic achievement, educational expectations, and no or low involvement in risky behaviors.





The Children's Trust helps fund nursing, social work and mental health services in about half of all public schools in Miami-Dade County. Additionally, during The Children's Trust Family Expo series in 2021, Trust-funded mobile units provided more than 210 vaccines to children for free. These mobile units travel throughout the community providing free vaccines and tests for children.

The Children's Trust health and wellness investments include more than \$20 million in support of multiple strategies: school-based health, vision follow-up services, oral health training and preventive services, food and nutrition services, benefits enrollment, and injury prevention education. A child's health and wellness significantly impact learning, behavior and overall quality of life. Our strategies take into consideration the powerful influence of social determinants, and thus Trust investments aim to increase access to services for children who lack health resources and are underinsured or uninsured.

The Children's Trust has long supported the deployment of various mobile health units, investing approximately \$1.4 million per year to partner with the University of Miami Department of Pediatrics, Miami Lighthouse for the Blind, Community Health of South Florida, the Florida Department of Health in Miami-Dade and the Injury Free Coalition for Kids of Miami. This modality increases access to health. vision, dental and injury prevention services for more than 10,000 highneed children and youth. Throughout the pandemic, we supported the UM Pediatric Mobile Clinic with continued funding to conduct COVID-19 testing and services. This allowed them to test almost 16.000 children for COVID-19. as well as deliver more than 800 telehealth visits and more than 2,200 in-person visits.

SCHOOL-BASED HEALTH

Families who lack health insurance or are underinsured, low income or have children with special needs can especially benefit from school-based health centers.⁶

A collaborative partnership between The Children's Trust, Miami-Dade County Public Schools and the Florida

Department of Health in Miami-Dade County enables six health care agencies to provide nursing, social work and mental health services in about half of all public elementary, K-8, middle and senior high schools (145 sites) serving nearly 112,000 students. The overarching goal is to improve access to quality health care through delivery of basic services in schools and community referrals. Services promote a healthy school environment that identifies, prevents and remedies student health problems. School health providers are required to bring at least a ten percent match to The Children's Trust funding. In addition, Trust funds

for our four Federal Qualified Health Centers, communitybased health care providers funded to provide primary care services in underserved areas, were used to leverage more than \$3.5 million from the state and federal Agency

for Healthcare Administration's Low-Income Pool (LIP) program for the provision of health care services for uninsured/underinsured populations in Miami-Dade.

As the first academic year following the start of the pandemic, public schools began a partially in-person model in October 2020; however, approximately half of enrolled students remained completely virtual throughout the school year. To prevent the spread of COVID-19, most schools implemented protocols to reduce the number of students walking in the halls, which impacted the number of health suite clinic visits. School protocols prioritized identification and isolation of students with potential COVID-19 symptoms. Parents returned fewer screening

consent forms than prior years. The Florida Department of Health reduced the required screening percentage to 25 percent of enrolled students, which the school-based health program met, but this all resulted in 80 percent fewer student health screenings (58,283 fewer) than in the prior year. Visits declined in 2020-21 by 54 percent (132,619 fewer) overall compared with the 19-20 school year, mostly due to the significantly reduced health screenings and nursing visits. Notably, mental health visits in 2020-21 increased by 36 percent (4,599 more) from the 19-20 school year, an indicator of the great need in this area.

Service	Visits	Prep/ Follow-up	Students Served*	# Staff Funded
Nursing	82,283	37,333	31,041	207
Mental Health	17,534	14,879	3,550	57
BMI, Vision & Dental Screenings	14,222	2,344	8,488	Nursing staff conducts screenings.
Total	114,039	20,956	36,565	264

*Some students received more than one service, so these numbers cannot be added across services.

Last year, more than 36,500 students were served with 114,039 health visits, including nursing, social work and mental health encounters, vision, oral health and body mass index (BMI) screenings. Additionally, staff dedicate efforts to preparation for and follow-up on student services, which include calls with students, parents, teachers or other providers, as well as review and preparation of documentation. Follow-ups are critical to ensure students receive necessary care. Nursing services include early detection, disease prevention and health promotion.

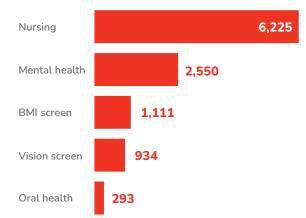
Equally important during these stressful times, behavioral health services are critical to ensure social and emotional well-being and to support student academic achievement

and attendance. Social workers and other school-based mental health professionals are often the primary source of mental health support received by students. Services include screening, assessment, prevention programming, psychosocial counseling and family consultation. The City of Miami Beach and neighboring municipalities continue to contribute \$190,000/year to ensure behavioral health enhancements in all eight Miami Beach public schools, as they have for the past five years.



Multiple routine screenings are indicators of child well-being and positive long-term development. Results provide the opportunity for school health staff to identify students in need of follow-up services or interventions. While screening students remained a priority last year, the procedure for completing dental and vision screenings caused concern over spreading COVID-19. In fact, few parental consent forms were returned to the programs as a result. Last year,

Last year, more than 11,000 school health referrals were made for community follow-up services related to:



BMI is an indicator of cardiovascular disease risk. As such, the Florida Department of Health requires BMI screenings for students in grades 1, 3 and 6. The Children's Trust school health sites conduct additional BMI screenings in grade 9, based on its importance.



About 1 in 4 of 4,700 students screened for BMI needed weight follow-up services.

VISION FOLLOW-UP SERVICES

Vision impacts a child's physical, cognitive and social development, and good vision is a predictor of academic achievement for school-age children.⁷ Early identification of vision problems is critical to a child's health and school outcomes. School-based health programming includes regular vision screenings to identify potential deficits, conducted in alignment with the Florida Department of Health requirements for vision screenings for students in grades K, 1, 3 and 6.

The Miami Lighthouse for the Blind administers the Florida

Heiken Children's Vision Program. This comprehensive vision follow-up program offers free eye examinations and prescription eyeglasses for preschool and school-age children who are financially disadvantaged. The primary goals are early detection of vision impairments, facilitation of access to vision care, and promotion of optimal visual functioning to ensure students succeed academically and socially. During this first full school year of COVID-19 realities and a hybrid school model, the demand for vision services remained lower than in years prior to the pandemic. However, we expect this need will rebound in the coming years as more students return to in-person schooling.



4,093 comprehensive eye exams, with **2,453** corrective eyeglasses for students who are financially disadvantaged.

ORAL HEALTH TRAINING & PREVENTIVE SERVICES

Tooth decay is one of the most common chronic diseases of childhood. If left untreated, it can lead to severe infection and complex treatments with negative implications for routine behaviors like eating, speaking and school performance. According to the Centers for Disease Control's (CDC)





2019 Oral Health Surveillance report, the prevalence of tooth decay was 17 percent among 6 to 11-year-olds and 57 percent among 12 to 19-year-olds.8 One study found children with poor oral health status nearly three times more likely to miss school as a result of dental pain, and absences caused by pain were associated with poorer school performance.9 School-based health programming includes regular oral health screenings to identify risk factors for oral disease. All school nurses receive training and coaching to conduct oral health screening, prevention and referrals. Last year, 204 nurses were trained.



Nearly 1 in 5 of more than 1,500 students screened for oral health needed follow-up services.

Oral health education and preventive services are also offered in the community for uninsured or underinsured preschool and elementary children attending Trust-affiliated early child care and Trust-funded after-school and summer programs. Services include oral health education and counseling,

screening for oral diseases, fluoride varnish application, dental sealants and referrals for connection to a dental home for comprehensive continuity of care and any needed restorative services.



2,056 children received oral health services, including fluoride varnish. 343 children received 1,220 sealants.

FOOD & NUTRITION SERVICES

Healthy foods and nutrition are especially important for growth and development during childhood and adolescence. All Trust-funded afterschool and summer youth development programs provide nutritious snacks, meals and beverages that meet U.S. Department of Agriculture requirements. The focus is to improve children's health by offering healthy and satisfying snacks and meals that are nutrient-dense and low in fat, utilizing the federal Afterschool Meals Program. Due to the COVID-19 pandemic continuing to impact in-person school and youth development programming, food and nutrition services were able to continue providing emergency

food relief at community sites and in Trust-funded youth development sites utilizing the federal Summer Food Service Program. The amount of federal funding leveraged remained high relative to the amount invested by The Children's Trust.



Afterschool Meals Program return on investment was \$2.8 million for a Trust investment of \$600,000.

Food and nutrition-related supports for programs include monitoring, food acquisition and distribution, meal planning, and facilitation of applications to Florida Department of Health for the federally subsidized program. Providing nutritious sustenance in structured after-school settings is critical to learning and engagement, and for some children this may also be their best opportunity for a hot meal in the evening.

More than 1 million meals, snacks and breakfasts were distributed last year.



BENEFITS ENROLLMENT

Based upon the critical impact of social determinants on child health and wellbeing, The Children's Trust invests in supports to assist families with public benefits enrollment, inclusive of, but not limited to health insurance enrollment. With the significant economic impact of the COVID-19 pandemic on our community where many families already have incomes below the federal poverty threshold, these benefits are needed more than ever.

No single strategy can increase enrollment in public benefit programs. It takes strong community partnerships, broad and focused outreach strategies, as well as one-on-one enrollment assistance to increase enrollment rates. Services aim to maximize economic benefits for low-income children and their families, ultimately contributing to the broader local economy and child well-being. In addition to reducing children's poverty and hunger, public nutrition benefits and food assistance during childhood are associated with health, school success, graduation and adult economic success.¹⁰

Throughout the COVID-19 pandemic, the benefits programs continued to connect families with necessary services. Priority benefits programs supported include family-relevant federal means-tested programs, as well as other entitlement and assistance programs, including but not limited to Special Supplemental Nutrition Program to Women, Infants, and Children (WIC), Supplemental Nutrition

Assistance Program (SNAP), Medicaid and KidCare (Florida's Children's Health Insurance Program), and Earned Income Tax Credit and Child Tax Credit.

Last year, 2,618 families were supported with enrollment in at least one benefit program. Many families are assisted with multiple benefits for several family members. In total, 6,986 benefits were approved that supported more than 3,523 children and youth.

Nearly \$1.2 million

in tax credit, home energy assistance, SSI/disability, SNAP and unemployment benefits were obtained for more than 1,450 children & parents

INJURY PREVENTION EDUCATION


Unintentional injuries are a leading cause of emergency room visits, hospitalizations and death among children in the United States.¹¹ In Miami-Dade County, there were 32,622 emergency room visits by

children and youth, ages 0-19 years, due to unintentional injuries in 2020.¹² In that same year, there were 653 hospitalizations¹³ and 47 deaths of children due to unintentional injuries.¹⁴

Injuries can lead to physical, cognitive and emotional trauma, school absences, performance impairment, and family and financial stress. While they vary by age, the primary causes of serious and fatal child injuries are motor vehicle crashes, pedestrian and cycling injury, drowning, poisoning or overdose, and strangulation or suffocation. 15 Trust funding supports Miami's Injury Free Coalition for Kids, which provides multilingual, interactive education for parents, caregivers and youth focused specifically on home safety, child passenger safety and teen driving safety. The coalition also certifies child passenger safety technicians and promotes media-assisted awarenessraising on injury prevention topics. Most education courses were transitioned to a virtual platform due to the COVID-19 pandemic, and topics related to public

health measures to reduce the spread of COVID-19 were added. Education must be responsive and ongoing to address the growing community and its evolving needs. Last year, the coalition provided 260 trainings for 1,498 individuals.





"I came to Mexican American Council's Family Empowerment Program to learn how to have better communication with my kids, especially my boy who is 12. (The program) helps me to understand him and how he acts at this age. It has also helped me because I've been talking with him in a way that I hadn't done before - where he tells me what is happening in school and what he is going through. He gained confidence after confiding in me and by coming to the classes it has helped me to understand him and how to talk with him. I recommend the program; it helps a lot."

Maria Menjivar, who attends the Trust-funded Mexican American Council's Family Empowerment Program.

PARENTING

Effective, consistent and supportive parenting prepares children for a lifetime of success. Specifically, improved parenting strengthens positive child outcomes related to emotional, behavioral, social and cognitive competence, as well as physical health and safety. By investing more than \$22 million in a continuum of 15 evidence-based and promising parenting programs implemented through more than 50 contracts, The Children's Trust enables Miami-Dade's diverse families to choose a program that suits their needs and preferences from a range of options. All parents have questions and concerns about their children, but not everyone has trusted sources for answers and support. And some families experience greater stressors than others, resulting in children entering the dependency system due to abandonment, abuse or neglect by parents or primary caregivers.

18,603 child abuse investigations last year yielded 1,258 findings of child maltreatment in Miami-Dade County.

While the child maltreatment rate has been declining, we know that communities with higher immigrant populations often have artificially suppressed abuse reporting due to fear of contact with authorities linked to deportation, placing immigrant children at an increased risk. Child maltreatment reporting has also been reduced during the COVID-19 pandemic, as many children did not return to in-person school last year. Furthermore, parental job loss and increased stress related to COVID-19 also put children at increased risk of child abuse and neglect.

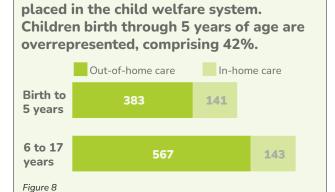
Children under 5 are most vulnerable, but all families in the child welfare

system with children who remain within their homes (versus placement out of their homes) can benefit from more intensive parenting programs.

The Children's Trust offers parenting programs along a continuum of care so that children are supported by nurturing and involved families. High-quality information can make a difference for all caregivers, ¹⁶ while some families benefit from more intensive supports. There are parenting programs from the prenatal period through the transition to adulthood.

Having launched innovative new delivery modalities during the COVID-19 shutdown, parenting

providers leveraged their experiences to inform a hybrid approach to service provision in the 2020-2021 fiscal year. By adapting to the broad spectrum of needs expressed by children and families, parenting providers hope to engage the highest possible number of families.



1,234 children in Miami-Dade are currently

CONTINUUM OF CARE

UNIVERSAL

Brief, universally-relevant services offer evidence-based, effective and low-cost strategies that can reach large, diverse groups of parents and caregivers who are interested in promoting positive parenting practices that support child development. Services include light-touch, one-time workshops and other informational resources.



SELECTIVE

Services designed to meet the needs of families who may be more likely to face parenting challenges, such as health or behavior problems related to social, educational, economic or environmental factors. Services include brief, in-person group and individual sessions or home visitation, which typically involve multiple contacts over a specific timeframe of several months.



INDICATED

More intensive, therapeutic services for families experiencing challenges with child or youth behavior, parentchild relationships, and/or consequences of youth violence or parent mental health or substance abuse issues. Evidence-based interventions are more intensive and frequent, typically delivered by trained clinicians, often in home or clinic environments.

PARENTING

UNIVERSAL SERVICES

PARENTING OUR CHILDREN NEWSLETTER

This brief, informative resource, produced in English, Spanish and Haitian Creole, covers timely and engaging parenting topics. Monthly distribution includes electronic subscribers, as well as printed copies circulated across Miami-Dade County at schools, child care centers, government offices, community outreach events, faith-based institutions, and health care and community service sites.



The Parenting Our Children Newsletter has more than 55,700 digital subscribers and more than

52,400 hard copies were distributed at **71** locations countywide.

PARENT CLUB

The Parent Club is operated through local parenting experts with support from Miami-Dade County Public Schools. It provides workshops in English, Spanish and Haitian Creole to enhance awareness and knowledge for thousands of Miami-Dade parents with children from birth to age 16. Sessions aim to strengthen social supports by connecting parents with one another and linking families with additional needs to appropriate services. Last year, 7,129 parents attended 1,887 workshops, the majority of which occurred virtually. Some parents attended more than one workshop.

BOOK CLUB

Last fiscal year was the first full year of operation since our Book Club expanded to enroll young children and their families from birth until their 5th birthday. It was a year of remarkable growth, adding 21,080 new members, for a total of 39,250 active members by the end of last fiscal year. With children

receiving a book by mail every month, a total of 341,215 books were distributed, along with reading guides to support parent interactions with children around sharing books. Though available to all Miami-Dade children under 5, there is a focus on enrollment in areas with high child poverty and low language development, school readiness and third grade reading scores.

REACH OUT & READ

This national model, endorsed by the American Academy of Pediatrics, champions the positive effects of reading daily and engaging in other language-rich activities with young children. The program provides families with children 6 months to 5 years of age with developmentally ageappropriate books in English, Spanish and Haitian Creole, accompanied by pediatrician guidance about reading aloud. The program is available in 70 pediatric clinics across the county.



BOOKS FOR FREE

This initiative uses community collection bins and book drives to collect new and gently used books, which are then strategically placed in 73 bookshelves at select community sites for children birth to age 8 to take home and keep at no cost. Distribution sites include public places where parents and children frequent, such as

Women, Infants and Children (WIC) locations and community organizations in under-resourced neighborhoods throughout the county. During the past year, the initiative placed seven new bookshelves in barbershops and laundromats in Northeast and South Miami-Dade.

SELECTIVE SERVICES

PARENTING EDUCATION

Short-term group and individual parenting services offer parents of children birth to 18 years an opportunity to connect with and support each other as they learn and practice parenting skills through weekly structured activities. Session content includes strategies for effective communication, age-appropriate child development, behavior management, child safety and injury prevention. Services are offered in varied locations across the county, with most occurring in community agencies, schools and child care centers, but last vear more than 78 percent of sessions were completed virtually due to the COVID-19 pandemic.

Some advocacy programs emphasize parent leadership development and civic involvement, allowing parents to become more engaged in child-serving systems and to advocate for their own child's success as well as for improved family-centered services.

HOME VISITING

Home visiting serves families who face parenting challenges and would like support throughout their child's early development. Multi-year programs offer education and skill-building for parents of children ages birth to 5 years. Providers offer evidence-based programs mainly in homes, with some sessions in pediatric offices and other therapeutic or virtual settings. Programs focus on child health, development and school readiness

PARENTING



through encouraging nurturing parentchild relationships and safe homes. Additionally, developmental screenings help parents understand important milestones and connect them with resources and further assessment when needed.

therapeutic and virtual settings with families and their children ages 2 to 18 years. Services include psychoeducation, parenting consultation, behavioral health and family therapy, with the goals of improving the parent-child relationship, while reducing parent stress and child disruptive behavior. A few programs enhance their models with natural helper supports that encourage

individually in homes and other

treatment engagement and followthrough on needed behavioral health, substance abuse and other parenting services. Funding for indicated services comes from the parenting, health and family/neighborhood supports budget lines.

Most outcomes are similar to results from prior years, except that last year fewer participants decreased parenting stress (77% compared with 85% and 88% the prior two years). Parenting throughout the pandemic has been especially stressful.

SELECTIVE & INDICATED SERVICE OUTCOMES

75% of parents/primary caregivers increased positive parent-child interactions.

91% of parents/primary caregivers increased leadership and advocacy skills.

89% of children decreased problem behavior or maintained appropriate behavior.

77% of parents/primary caregivers decreased parenting stress.

INDICATED SERVICES

FAMILY BEHAVIORAL HEALTH

Clinical interventions are implemented

UNIVERSAL

6 contracts

502,484 books distributed through the Book Club, Reach Out & Read, Books for Free, and the Summer Battle of the Books.

39,250 active Book Club members.

Parent Club supported **7,129** parents and caregivers, a 33% increase from the prior year.



SELECTIVE

39 contracts reached **5,359** families of **9,920** children.

On average, families attended **11** sessions of parenting education over a 3-6-month timeframe.

Home visiting and individual services duration varies from 18 months to 5 years, with weekly to monthly visits based on level of need.



INDICATED

9 contracts reached **954** families of **1,975** children.

Average service duration is 3-6 months, according to the evidence-based model and individual family need.

Last year, families attended an average of **10** sessions, with a range from **1 to 46**.



"During the pandemic, we had a mother of two fleeing a domestic violence situation call us from a Walmart parking lot in Miami Gardens. She was trying to get into a shelter but didn't even know where to start. To make matters worse, all the shelters were telling her that she needed a COVID-19 test and that she needed to quarantine. I submitted for temporary financial assistance from The Trust to be able to put her in a hotel until she could get the needed tests and because the family needed food. The Trust turned around those funds really quickly and we were able to secure a hotel for four days, until the mother and children were able to get into a shelter. Thank goodness The Trust has the funds to be able to say, 'yes,' rather than to say, 'sorry we can't help you."

Maria Mena, program manager at the Trust-Funded The Advocate Program's Bridging Families and Communities, which provides care coordination for families to get the services they need.

Children and youth growing up in neighborhoods with minimal economic opportunities are less likely to have access to quality schools, other public services and safe places to live and play that can help them thrive. ¹⁷ Similarly, children and youth experiencing life challenges may find it difficult to realize their full health, social, educational and economic potential. A range of positive childhood experiences and supports can promote good mental health, resilience and success as adults. ¹⁸

The Center for the Study of Social Policy's Family Strengthening Framework engages families by focusing on five protective factors:

- 1. Parental resilience
- 2. Social connections
- 3. Knowledge of parenting and child development
- 4. Social and emotional competence of children
- 5. Concrete support in times of need

Figure 10

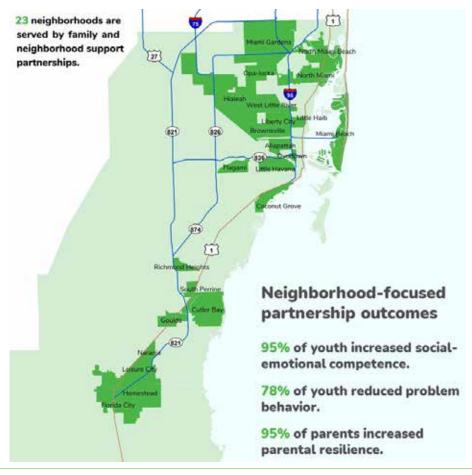
The Children's Trust invests \$11 million for family and neighborhood supports to provide an array of participantcentered services that engage parents and youth as partners to build on their strengths, address life challenges and provide individualized supports. The overarching goal is to connect families and youth with community resources, such as health, human and social service networks to further support them as they pursue their individual goals. In addition to a funded helpline and web-based service directory, The Children's Trust invests in a portfolio of support partnerships that serve residents of vulnerable neighborhoods, as well as special populations with specific needs and challenging life experiences. All family and neighborhood support partnerships require a 25 percent match to Trust funding, with at least ten percent in cash match contributions from other funding sources.

FAMILY & NEIGHBORHOOD SUPPORT PARTNERSHIPS

Partnerships offer comprehensive and individualized supports for children, youth and their families who are experiencing challenges that limit them from realizing their full health, social, educational and economic potential. Supports aim to amplify strengths and build resilience to counter the effects of

adverse childhood experiences (ACEs), such as child abuse/ neglect, exposure to family/community trauma or violence, family mental health or legal issues, and extreme poverty. Populations served include residents of vulnerable neighborhoods, as well as countywide populations with specific needs and challenging life experiences. The basic assumption is that if we promote positive childhood experiences, build family and youth strengths and relationships, as well as support basic needs, then children and families will achieve better outcomes.

Partnerships include community-based health and social service organizations, governmental agencies, educational entities, private sector businesses, nonprofit organizations, law enforcement and justice agencies, faith-based organizations, and other funding agencies that work together to strengthen the system of care. Services are designed to stabilize child and family environments and generally include a screening to assess strengths, risks and needs; care



coordination and wraparound supports guided by an individualized care plan; referral coordination and follow-up to connect with community services and resources; natural helper supports; and other specialty services. Last year, partnerships included more than \$500,000 in funding to address family emergencies, such as food insecurity, job loss, eviction, termination of utilities and child endangerment related to family stressors and lack of basic necessities.

Last year, eight partnerships located in the neighborhoods noted on the map shown on the previous page served more than 2,000 families that included more than 6,500 children, parents and caregivers.

CHILDREN EXPOSED TO FAMILY CONFLICT & DOMESTIC VIOLENCE

These experiences often cause children to exhibit a host of behavioral and emotional problems. For most, a strong relationship with a parent or primary caregiver is a key factor in helping a child heal from the effects of domestic violence. ¹⁹ Last year, this partnership provided behavioral health interventions and parental supports for 118 families experiencing conflict and domestic violence.

92% of caregivers reduced risk associated with child abuse or neglect.

CHILDREN OF INCARCERATED PARENTS

Loss of a parent to incarceration reduces the opportunity to maintain strong parent-child bonds. The trauma of being separated from a parent, along with a lack of sympathy or support from others, can increase children's mental health issues and hamper educational achievement.²⁰ Last year, this partnership supported parent-child relationships for 131 families with an incarcerated parent.

85% of children of incarcerated parents decreased problem behavior.

FAMILIES LIVING WITH DISABILITIES

Families served may have children with disabilities that significantly impact functioning and/or may be headed by a parent with an intellectual disability. They often interact with multiple service systems and providers, and thus high-quality care coordination can help reduce family stress and increase resilience. Last year, this partnership helped 118 families living with disabilities navigate the service system.

100% of caregivers living with disabilites in their families reduced levels of parental distress.

YOUTH INVOLVED IN THE CHILD WELFARE SYSTEM

In general, youth in this situation face life "on their own" and often confront the harsh realities of life as an adult without family relationships and resources to support them. Youth living in foster care must be aware of their rights and learn basic critical life skills to successfully transition into adulthood. ²¹ Last year, this partnership prepared 273 youth for successful transition into adulthood.

89% of youth increased positive attitude towards academic success.

UNACCOMPANIED IMMIGRANT MINORS

Children in this circumstance are not provided with legal representation unless voluntarily provided by social service agencies. Without legal representation, unaccompanied minors can spend months to years

in detention, face a judge alone or be unjustly deported.²² Last year, this partnership provided legal education and representation for 204 undocumented children living without their parents in Miami-Dade County. An additional 107 youth immigrants received legal services through one of our neighborhood-based partnerships.

97% of immigrant youth increased knowledge of their legal rights.

LESBIAN, GAY, BISEXUAL, TRANSGENDER OR QUESTIONING (LGBTQ) YOUTH

LGBTQ youth whose parents are supportive have better overall mental health and self-esteem, and are less likely to experience depression, use illegal drugs or contemplate or attempt suicide. ²³ Unfortunately, many young people do not experience such parental acceptance. Last year, this partnership supported 165 youth through care coordination and mental health supports.



71% of LGBTQ youth increased overall resilient capabilities.

211 HELPLINE

The 211 Helpline is a centralized point of coordination for information and referral for health and human services in Miami-Dade County. The service aims to provide up-to-date

information for children and families to get the right services, at the right time and place. Telephone and text messaging assistance are offered in English, Spanish or Haitian Creole, 24 hours a day, every day of the year, including crisis counseling. Trained counselors use an online, publicly available resource directory containing more than 4,200 resources provided by 1,174 agencies. There are details on programs, service sites, eligibility criteria and other specifications for a variety of needs such as food, housing, employment, health care, mental health and more. Nearly 9,400 individuals made more than 20.270 searches for services last year. In addition, more than 51,660 callers were assisted with more than 65.000 needs, and 92 percent of

callers were satisfied with the completeness of the information provided. The helpline agency provides advocacy services for callers with chronic needs who are not able to address their needs on their own due to various impeding factors.

Last year, Jewish Community Services of South Florida, the operator of the 211

Helpline, also worked diligently to assess and meet the immediate and long-term needs of children and families impacted by the Surfside building collapse, in collaboration with Red Cross, FEMA, United Way, Miami-Dade County, state agencies and several other faith-based and governmental agencies. The professional team provided onsite crisis counseling, food support, financial assistance and other resources to individuals directly affected by this tragic event.



51,664 callers assisted with 65,112 needs. 92% were satisfied with the

completeness of the information provided.

FAMILY & NEIGHBORHOOD COLLABORATIONS

Together for Children is a neighborhood-driven community coalition of governmental, public, private and nonprofit entities in Miami-Dade working to address the root causes of youth violence by strengthening families and empowering and protecting youth. Six neighborhood



coalitions (Homestead-Florida City-Naranja, Perrine-Goulds-Richmond Heights, Northeast Corridor, Overtown, Miami Gardens-Opa-Locka, Liberty City-Brownsville) follow local work plans resulting from comprehensive community engagement efforts.

The HERO (Here Everyday Ready and Ontime) Truancy Prevention

Program is part of the countywide coalition funded by The Children's Trust. The HERO Program identifies elementary and K-8 students most at risk and provides them with the necessary prevention and intervention services to increase school attendance and reduce risk related to youth violence. Last year, 9,902 students were engaged in intervention and prevention activities, and there were 1.135 home visits and 1.188 referrals for additional community-based services. Of the 1.356 students who participated in Truancy Child Study Team meetings, 54 percent increased their school attendance. Two-thirds of participants had passing grades in core content courses. As a result of ongoing COVID-19 impacts, the program offered additional supports such as access to internet connection and meal distributions.





support and resources it makes all the difference. They have opened my eyes and he is now doing things that have opened my eyes. He's really aware during our virtual sessions with the program and likes to show off when he recognizes voices. He is doing things that amaze me."

Lourdes Selma, who takes part in the Trust-funded Early Discovery program at the UM Mailman Center with her son.

SPECIAL POPULATIONS

The Children's Trust maintains a commitment to supporting special populations within all our funded initiatives. All funded programs are expected to include children and youth with disabilities, children and youth in the dependency and delinquency systems, those experiencing homelessness, as well as those living in high poverty neighborhoods. Last year, we documented services to 1,266 children in the dependency system and 312 in the delinquency system.

CHILDREN WITH DISABILITIES

Families of children with a disability often experience high levels of stress and significant economic costs related to child care, reduced work hours or labor force participation, health care and other psychosocial programs.

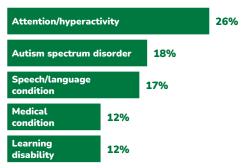
Family burdens vary by type and severity of childhood disability with learning and communicative difficulties specifically linked to more financial burden and work changes.²⁴ On average, parents of children with a developmental disability spend an additional \$1,300 per year in healthcare costs alone.²⁵

The Children's Trust invests \$44.9 million

across service areas for children and youth with disabilities.

Disability types reported include autism spectrum disorder, developmental delay, intellectual disability, hearing impairment, learning disability, medical condition, physical disability, problems with aggression, problems with

Top 5 Challenges Reported for Children and Youth with Disabilities: Attention/hyperactivity challenges are reported by one-fourth of the children and youth describing conditions expected to last a year or more.



Last year, the board authorized \$200,000 in additional funding to increase participation for children and youth with more significant accommodation needs in Trust-funded youth development programs. Program

Child/youth-serving programs report 23,347 (16%) children/youth living with a disability. Family-serving programs report 3,346 (38%) families having a child with a disability.

Initiative	Total Participants	Participants w/ Disabilities	% Reporting Disability
Early Intervention Summer Programs	585	585	100%
Family Inclusion Supports	276	276	100%
Early Discovery	415	415	100%
Family & Neighborhood Support Partnerships Family Service:	2,430	954	39%
Parenting Programs*	6,310	2,392	38%
Family & Neighborhood Support Partnerships Youth Services	642	240	37%
Cultural Affairs	2,476	621	25%
6-12 Youth Development Programs	5,518	1,383	25%
K-5 Youth Development Programs	16,788	3,433	20%
Oral Health Education and Prevention Services	2,056	334	16%
School Health	112,586	15,700	14%
Summer Youth Internship	2,321	296	13%
Benefits Enrollment	2,318	64	3%
Total Direct Children/Youth Served	145,981	23,347	16%
Total Families Served	8,740	3,346	38%

^{*}These initiatives serve adults and are tracked as the number and percentage of families served with one or more child with a disability in the family.

SPECIAL POPULATIONS



inclusion funds provide individualized supports for children's needs in several ways including, but not limited to, expenses to:

- support field trip participation,
- provide adaptive equipment,
- hire additional direct service staff to lower ratios,
- engage specialized professionals,
- equip spaces to meet individual child needs, and the like.

Funds also pay for respite, in-home supports for children and youth who have significant and multiple support needs, such as activities of daily living (e.g. using the bathroom, eating, moving or communicating); requiring medication administration or other assistance because of medical conditions; and/or exhibiting behavior that is aggressive or self-injurious. During COVID-19, the need for in-home supports became exacerbated, but we also know that such family supports represent an ongoing community need that too often goes unmet. Supports are tailored to each family's individual needs.

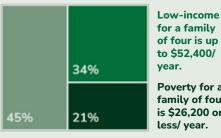
Initial ramp up of flexible funding for direct youth inclusion and in-home supports began with a soft launch in October 2020, and last year served 11 youth for inclusion supports and 79 youth for 11,801 hours of in-home

support. All available funds were fully expended. As families of children and youth with disabilities become more comfortable with their children returning to in-person services, and as the awareness of available in-home supports is increased, these numbers are expected to increase substantially.

CHILDREN IMPACTED BY POVERTY

More than one in five children in Miami-Dade County live in households with incomes below the poverty line. Growing up in high poverty, children are more likely to exhibit poor physical and mental health, cognitive delays, risky sexual behavior and delinquency.²⁶

More than half of children live in impoverished or low-income households.



for a family of four is up to \$52,400/ vear.

Poverty for a family of four is \$26,200 or less/ year.

Low-income households are those between 100% and 200% of the Federal Poverty Level

Across Trust initiatives, programs reach more than 116,000 children and families living in high poverty areas.

Initiative	% Participants Living in High Poverty Areas
Family & Neighborhood Support Partnerships	85%
Oral Health Education and Prevention Services	85%
Benefits Enrollment	85%
Comprehensive School-based Health	80%
Thrive by 5 Quality Improvement System*	80%
Early Child Care & Education Slots*	78%
6-12 Youth Development Programs	77%
K-5 Youth Development Programs	77%
Summer Youth Internship	75%
Early Intervention Summer Program	73%
Parenting Programs	71%
Family Inclusion Supports	62%
211 Helpline	56%
Early Discovery	48%

High poverty areas are those where 30% or more children live in households with income less than 150% of the Federal Poverty Level.

*These initiative percentages are based on the percentage of child care programs located in high poverty areas.



PROMOTE PUBLIC POLICY, ADVOCACY & LEGISLATIVE AGENDA

Miami-Dade County has great needs and disparities, with high poverty and associated challenges in much of our community. Laws and public policies that improve the lives of our children by addressing these needs are greatly needed. To achieve this, efforts are necessary to further educate and sensitize legislators. Legislative policy focus areas have included early learning and care, health, safety, child welfare, juvenile justice and REDI (racial equity, diversity and inclusion).

The Children's Trust plays a leading role in advocating on behalf of Miami-Dade children and families. In addition to continued education and engagement of local elected officials and other municipal leaders, during the state legislative session, our weekly Capitol Connection newsletter keeps the community informed about legislative progress and actions that may be taken on behalf of children. Last year, we published 29 editions. Our leadership efforts are realized in partnership with several statewide organizations and coalitions listed below.

- Florida Early Learning Childhood Consortium
- First 1,000 Days Coalition
- Florida Afterschool Network (FAN)
- Florida Children's Council (FCC)
- Florida Covering Kids and Families
- Florida Grade-Level Reading Campaign
- Florida Healthy Kids Corporation
- Florida Juvenile Justice Association (FJJA)
- Florida KidCare Coalition of Miami-Dade County
- Florida's Children First
- The Children's Movement of Florida
- United Way of Florida



The Miami-Dade Advocacy Institute (MDAI), hosted by The Children's Trust, provides advocacy training throughout the community to youth groups, community organizations, parents and advocates.

The Children's Trust 2020-2021 advocacy, policy and legislative highlights are as follows.

- Continued promotion of strategic statewide two generational approaches to ensure low-income families' financial stability and security and children's positive development.
- Close work with legislative bill sponsors and stakeholders for polices that improve the quality and accountability of state early learning programs.
- Worked with and supported bill sponsors on the passage of a statewide K-5 book club for struggling readers.
- Advocated to increase access for post-partum Medicaid extension for mothers.
- Successfully advocated to increase funding for early childhood education,

- K-12 school safety, child welfare, mental health and substance abuse treatment, as well as human trafficking prevention and victim services.
- Led the convening of the Miami-Dade County Grade Level Reading (GLR) Campaign, which regularly engages more than 50 community partners actively interested in elevating literacy. The campaign held six summits that included collaboration to implement the READy, Set, Go Miami! early literacy initiative and the 3rd annual Summer Battle of the Books, including the development of 6 weeks of activities, the distribution of 16,000 books and participation of more than 800 children in an effort to mitigate summer learning loss.

PUBLIC AWARENESS & PROGRAM PROMOTION

Communication and outreach efforts support awareness and create understanding for our many programs and services, all geared toward building stronger families and helping children reach their full potential. Due to the COVID-19 pandemic, many of our initiatives and communication strategies

continued pivoting creating a new spectrum and array of modern media in the three main languages spoken in Miami-Dade County – English, Spanish and Haitian Creole. Efforts during the 2020-2021 fiscal year included the following.

- The 2021 Family Expo was modified to better serve the community and consider current COVID realities. The Family Expo was redesigned into four events instead of one, in different locations throughout the county to directly reach the communities we serve.
- Production of the first virtual Champions for Children Award Ceremony, with more than 1,900 views.
- Sponsorships of community events, such as Spooky Symphony, National Adoption Day and the Miami Book Fair.
- 2021 Young Talent Big Dreams talent competition was held virtually for the second year with 142 contestants from 121 acts. The finals garnered more than 900 views.



- Grassroots community outreach through events like Dr. Martin Luther King Jr. Parades and the Battle of the Bands.
- Distributed more than 4,000 branded book bags and more than 1,000 headsets to the community in preparation for going back to school.

- Led communication and outreach efforts for the expanded Book Club, nearly doubling active membership to almost 40,000 children in the past year.
- Rebranded the Books for Free initiative and expanded reach into neighborhood businesses.
- Rebranded the Youth Advisory Committee (YAC), Thrive by 5 and Miami Heart Gallery initiatives.
- Marketing campaigns included TV, radio, out of home, digital and print advertising.
- Media appearances in TV, radio and online.
- Live broadcasts on social media.
- Feature editorial pieces published in local newspapers.
- Secured and assisted with news coverage of funded provider programs and initiatives.
- Produced and distributed 51 weekly Provider Bulletin digital newsletters, reaching 19,700 subscribers, and 10 Parenting Our Children digital newsletters in English, Spanish and Haitian Creole, reaching 55,703 subscribers.

From 2018 to 2021, Trust brand awareness increased from 67% to 73%, and brand favorability grew from 80% to 93%.

The www.TheChildrensTrust.org website accumulated nearly 1.8 million page views over the past 12 months, while the www.MiamiHeartGallery. org site had more than 470,000, Our email marketing list grows weekly, and we have solidified our presence and increased to more than 74,000 followers on our four social media networks – Facebook, Instagram, Twitter and LinkedIn. These and other vehicles advance The Children's Trust

position as a recognized leader in planning, advocating for and funding quality services that improve the lives of children and families.

PROMOTE CITIZEN ENGAGEMENT & LEADERSHIP

Community engagement is a catalyst to unleash and support the capacity for communities to find their own solutions to problems. The Children's Trust understands that no amount of funding will suffice if residents themselves do not drive improvement efforts through decision-making and consultation. Trust team members work across the county; listening, connecting and engaging, while supporting participatory decisionmaking and helping reveal and mobilize community assets, strengths and resources. Using a collective impact model, community groups lead the way supported by The Children's Trust as a backbone organization that convenes and coordinates partners. Working strategically with community support, the team engages with entities and stakeholders in neighborhoods throughout the county, serving as ambassadors for The Children's Trust, and in turn informing the Trust's practices and processes. They listen and lend support in a multitude of ways, including leveraging resources from other partners to build trust and support community goodwill.

Trust-building, community empowerment and collaboration are by nature more challenging to quantify than direct services. That said, The Children's Trust continued significant inroads and progress in these endeavors. Over the past year, several community engagement accomplishments deserve mention.

- Coordinated COVID-19 CARES Act trainings for service providers, in collaboration with county partners.
- Served as an advisory member of the Benefits Cliffs Policy Discussion

Workgroup to shape local policy and community planning and advance local and statewide policy.

- Sustained neighborhood-based literacy groups in Liberty City, Overtown and North Miami.
- Continued support of focused
 Haitian population community-based strategies in the Northeast Corridor and South Miami-Dade County.
- Continued support and participation in the West Grove service collaborative to promote collective community strategies and services.
- Co-hosted the fifth annual 10 Days of Connection, where 170 hosts provided about 70 connection experiences, resulting in more than 39.000 local connections.
- Partnered with the Kiwanis of Northeast Miami-Dade and many other community partners to plan and implement the World's Greatest Baby Shower, Breastfeeding Miami and Literacy Corners initiatives.
- Participated in regularly scheduled meetings of 54 community collaboratives, boards, task forces, and associations.

Our Youth Advisory Committee (YAC), open to all Miami-Dade County high school students, has served as the youth voice of The Children's Trust since 2006. It is a leadership development program with a focus on service and advocacy, especially relating to children and families. Last year, the YAC had 200 active members across six meeting sites and seven Instagram accounts throughout the county to facilitate participant communication. Students represented 47 high schools and dedicated 2,689 hours of service in collaboration with more than 10 community partners.

Our community engagement fund builds upon existing community assets, encourages collaboration and supports



the sustainability of successful programs and projects. Last year, The Children's Trust provided small grants to more than 50 programs and eight civic engagement workshops that served 8,510 children and their families. The \$852,178 of Trust investments leveraged about \$3.05 for every dollar invested—or an additional \$2,599,144.

FUNDER COLLABORATION INITIATIVES

Working with other funders on shared goals, strategies and resources involves multiple funders acting as one to align purposes and interests, pool resources and knowledge, and fund organizations to address complex issues. These strategic collective efforts result in much more than can be accomplished by any one entity alone. These investments offer local match dollars to leverage additional funds in support

of children and families. This enables us to learn from others' experiences and make more effective investments; scale efforts efficiently; strengthen our presence regionally and nationally; and share responsibility for local organizational capacity-building.

Last year, 21 funder collaborations reached nearly 101,000 people. About half are funded from the funder collaboration budget, while the others are funded within other direct service lines. 20-21 collaborations are detailed in the table below, and several are described further in other sections of this report.



\$8.9 million in Trust funding leveraged \$53.6 million from funder collaborations, for a \$6.03 return on each Trust dollar invested.

PARTNERSHIP DESCRIPTION & FUNDERS	TRUST \$	MATCH \$	ROI	People Served
Big Brothers Big Sisters Funds individual and group mentoring for at-risk youth, in partnership with the Batchelor Foundation, Bonnie Crabtree, Carnival Foundation, Five Millers Family Foundation, Gladys Rustan-Hernando, Gorson Family Trust and Trish & Dan Bell.	62,500	500,000	\$8.00	2,804 Youth
Catalyst Miami: Future Bound Miami Funds children's savings accounts for kindergarteners attending select elementary schools that feed into 12 high schools within Miami-Dade County Public Schools, in partnership with Miami-Dade County, the City of Miami, Perez Family Foundation, United Way of Miami-Dade County, The Children's Movement of Florida, Miami-Dade County Public Schools, Sant La Haitian Neighborhood Center, the Miami Foundation, the Health Foundation of South Florida, Junior Achievement, and EdFed (formerly South Florida Educational Federal Credit Union).	135,000	1,640,000	\$ 12.15	935 Children
Early Learning Coalition of Miami-Dade: Early Head Start (EHS) Funds the EHS Child Care Partnership for high-quality early learning slots for infants and toddlers, including comprehensive health, mental health, nutrition and family self-sufficiency services, in partnership with the U.S. Department of Health and Human Services.	650,000	8,877,841	\$13.66	750 Child Care Slots
Early Learning Coalition of Miami-Dade: School Readiness Match Program Funds child care subsidies for low-to-moderate wage working parents earning up to 200 percent of the federal poverty level, in partnership with the Florida Office of Early Learning.	1,230,000	1,230,000	\$ 1.00	705 Child Care Slots
Key Biscayne Community Foundation: Evidence2Success Funds planning that involves the Liberty City community in assessing and improving the well-being of children and youth through smart investments in evidence-based programs, in partnership with the Annie E. Casey Foundation, Miami Children's Initiative, Together for Children coalition, Himan Brown Charitable Trust and other Liberty City collaborators.	50,000	150,000	\$ 3.00	Community Planning Project
Key Biscayne Community Foundation: Fab Lab for Liberty City Funds expanded STEM education for the children of Liberty City through a hands-on mobile unit where youth learn about design and engineering processes and receive college prep supports, in partnership with the Himan Brown Charitable Trust, Collective Empowerment Group of South Florida, Liberty City Optimist Club and Teen Outreach Program.	100,000	364,320	\$ 3.64	24 Students
Kristi House: Project GOLD (Girls Owning their Lives and Dreams) Funds supports for sexually exploited girls in a healing environment, including case management, therapy, advocacy, educational and recreational enrichment, as well as community prevention education, in partnership with the U.S. Dept. of Justice-Office for Victims of Crime, U.S. Dept. of Health and Human Services-Substance Abuse and Mental Health Services Administration (SAMHSA), the State Attorney's Office, Florida Dept. of Children and Families, University of Miami Child Protection Team, Jackson Hospital Rape Treatment Center, City of Miami, Miami-Dade Police and Guardian ad Litem Program.	150,251	348,855	\$ 2.32	68 Girls & 3,421 Community Members
Miami Children's Initiative: Infrastructure Supports Funds marketing, community engagement and fund development supports for a cradle-to-career strategy of providing wraparound care for children and families in Liberty City, in partnership with the Key Biscayne Community Foundation, Himan Brown Charitable Trust and Chief Press Foundation.	176,000	350,000	\$ 1.99	Infrastructur Supports
Miami-Dade County: Community Action & Human Services Dept EHS Funds the Early Head Start Child Care Partnership for high-quality early learning slots for infants and toddlers, including comprehensive health, mental health, nutrition and family self-sufficiency services, in partnership with the U.S. Department of Health and Human Services.	850,000	7,967,936	\$ 9.37	552 Child Care Slots
Miami-Dade County: Department of Cultural Affairs Funds 87 nonprofits to expand cultural arts programs to nearly 40,000 children and youth, with a focus on including children with disabilities, and almost 2,500 children and youth engaged in ongoing, intensive arts or science programs, in partnership with the County's Department of Cultural Affairs.	1,500,000	3,828,966	\$ 2.55	39,542 Children & Youth
Miami-Dade County: Summer Youth Internship Program Funds a five-week, paid summer internship for high school students at 655 companies and organizations, with teachers who support their progress, in partnership with CareerSource South Florida, EdFed (formerly South Florida Educational Federal Credit Union), Miami-Dade County Public Schools and The Foundation for New Education Initiatives.	1,500,000	2,750,000	\$ 1.83	2,321 Youth
Miami-Dade County: Together for Children HERO Truancy Prevention Program Funds countywide efforts to reduce youth violence by identifying children who are most at risk and providing them with prevention and intervention services to increase school attendance in partnership with Miami-Dade County Public Schools and The Foundation for New Education Initiatives.	880,000	1,224,051	\$1.39	9,902 Children
Miami-Dade County: Public Library System STEAM Program & Tutoring Funds a Technobus for STEAM-based instruction and digital services that reached 844 children and youth, as well as 34,738 small group K-12 academic tutoring sessions at 27 libraries.	150,000	784,000	\$5.23	844 Children & 34,738 Tutoring Sessions

COMMUNITY AWARENESS & ADVOCACY

PARTNERSHIP DESCRIPTION & FUNDERS	TRUST \$	MATCH\$	ROI	People Served
Miami-Dade State Attorney's Office: Human Trafficking Unit Funds a trauma-informed law enforcement model for the investigation and prosecution of human trafficking cases that operates a 24/7 call center and emergency assistance, in partnership with the Miami Super Bowl Host Committee and The Women's Fund Miami-Dade.	166,677	1,060,596	\$ 6.36	146 Women & Girls
Miami Homes for All: HOMY (Helping Our Miami-Dade Youth) Collective Funds a collaborative of 100 agencies working together to ensure that all Miami-Dade youth have safe and stable housing. HOMY placed 120 youth in shelters; 19 in permanent housing; 52 in training, education, or employment; and 20 in behavioral health services, in partnership with The Homeless Trust, Educate Tomorrow, Pridelines, Miami Bridge Youth and Family Services, Citrus Health Network, Career- Source South Florida, University of Miami, Alliance for GLBTQ youth, Casa Valentina, Thriving Mind South Florida, Carrfour Supportive Housing and Project UP-START.	100,000	360,000	\$3.60	369 Youth
Redlands Christian Migrant Association Funds child care subsidies for working poor farmworker families, in partnership with the Florida Office of Early Learning.	102,000	1,632,000	\$ 16.00	687 Child Care Slots
The Miami Foundation: Miami Connected Seeks to ensure all students and families are set up for success in a digital world by providing access to free broadband internet at home, digital skills training and career opportunities in technology, in partnership with Ken Griffin, Leslie Miller Saiontz, Samvid Ventures, Helios Education Foundation, Blackstone, eMerge Americas, City of Miami, TD Bank & Miami HEAT, Terra Group, Simkins Family Foundation and the City of Miami.	150,000	6,295,000	\$41.97	1,300 Families
United Way of Miami-Dade County: Community-Based Care Alliance Funds infrastructure support for a CEO position for the group that guides the provision of Miami-Dade's child welfare services, in partnership with the Florida Department of Children and Families, One Voice IMPAACT, The Ware Foundation, Voices for Children Foundation and Domestic Violence Initiative.	64,000	50,310	\$ 0.79	Infrastructure Supports
United Way of Miami-Dade County: Early Head Start (EHS) Funds the EHS Child Care Partnership for high-quality early learning slots for infants and toddlers, including comprehensive health, mental health, nutrition and family self-sufficiency services, in partnership with the U.S. Department of Health and Human Services.	350,000	4,770,453	\$ 13.63	320 Child Care Slots
United Way of Miami-Dade County: Early Head Start Expansion Funds an expansion of the EHS Child Care Partnership for high-quality early learning slots for infants and toddlers, including comprehensive health, mental health, nutrition and family self-sufficiency services, in partnership with the U.S. Department of Health and Human Services.	420,000	3,603,155	\$ 8.58	200 Child Care Slots
U.S. Soccer Foundation: Soccer for Success Funds soccer as a vehicle to improve health and social outcomes of children in under-served communities, including nutrition education and mentoring, at 33 sites. Established in partnership with Anthem Inc., City of Miami Commissioner Keon Hardemon's Office, City of North Miami Councilman Alix Desulme's Office, Health Foundation of South Florida, The Miami Foundation and Target Forward (Corporate Social Responsibility Office).	100,000	540,000	\$5.40	2,165 Children





"I learned the fundamental skills you need in the business world when you are starting a venture or in any job – how to manage your time, create connections with customers in the workplace and be the most efficient you can in the workplace. It isn't easy but it's definitely doable with the right resources and people. You meet so many different types of people and it's about being able to interact with them. Anyone who came to my shop, I spoke to them and tried to build a connection through snow cones, nostalgia, music – just start a conversation. I learned how important having a strong network is. And always keep a smile on your face and come to work with great energy. There are so many opportunities to tackle out there."

Malik Rolle, 18, a participant in The Trust's Innovation Grant-funded Budding Entrepreneurs program at the Underline. His shop, Ice Cold Youth, sold snow cones.

TRUST ACADEMY: SUPPORTS FOR QUALITY PROGRAM IMPLEMENTATION

Key organizational supports and staff competencies are essential to delivering high-quality programs. Agencies funded through Trust Academy serve Trust-funded provider direct service and management staff. Supports include trainings, coaching, content consultation and access to resources that aid in continuous learning and quality improvement. Staff can benefit from individualized coaching that builds skills based on identified strengths and needs. Supports offered last year included real-time observation, feedback and practice, which have been shown in general to improve implementation and increase job satisfaction.²⁷ Various supports aim to strengthen organizations, build service staff's knowledge and skills for effectively delivering best practices, and ultimately achieve meaningful outcomes for children and families.

Our Trust Academy learning management system (LMS) provides an easily accessible system to post live training, house online courses, and display discussion boards and resources for 6,448 registered users. This system has been essential to

ensure professional development could continue virtually in the wake of the COVID-19 pandemic.

The year began with the continuation of virtual programming for coaching, live training and peer learning. As small groups were able to meet and coaches were able to return to provider sites, implementation of traditional in-person coaching commenced, resulting in 27 percent of sessions being in-person last year.

573 provider staff from 150 programs benefitted from 1,054 coaching sessions totaling nearly 1,200 hours of support.

To ensure safety of in-person gatherings, Trust Academy partners hosted live trainings at agencies with staff who already worked together regularly, rather than offering community-wide trainings, and they focused on topics that could be delivered effectively while maintaining physical distance and using single-use materials. Virtual trainings, coaching and peer learning continued with strong participation throughout the year. Many Trust-funded providers expressed appreciation for virtual

learning opportunities, expressing the desire to continue even after communities are able to return to larger in-person gatherings.

In light of the continued restrictions for in-person programming, many Trustfunded providers took advantage of the online courses offered in Trust Academy LMS, and live trainings continued to be held virtually. Last year there were 11,333 completions of all courses available in Trust Academy LMS. Of those, 8,575 were completions of one of our 39 Trust Academy partner-created courses, representing 224 funded programs. In addition, 1,141 Trust-funded program staff received training through 121 virtual live training events and seven in-person live training events.

In Family Services, Parenting, and Family and Neighborhood Support Partnerships (FNSP), peer learning opportunities increased significantly over the last year. Twice as many provider staff—nearly 200 people participated than were expected. Peer networking groups for FNSP met according to the curriculum they utilize and/or the position they hold for the services they provide. This year communities of practice for parenting programs also formed around topics of interest, bringing provider staff together for facilitated discussions of best practices to share ideas and resources over multiple sessions for as long as the participants are interested and learning from each other. Some topics included Parent and Provider Stressors and Barriers, Creating Support Networks and Community Outreach, and The New Normal: Returning to In-person Services during COVID-19. Youth Development and Inclusion Supports for Children with Disabilities also hosted peer learning events starting last September for the 2021-2022 school year. The interest is strong and



expected to grow. Overall, providers from 76 programs participated in 55 peer learning events.

A number of professional development supports were provided in 2020-2021, as noted below.

- In August 2021, our annual twoday school health conference again took place in a virtual format with an emphasis on coronavirus and public health, as well as special breakout sessions for mental health staff.
- An annual provider survey was developed and sent to all funded provider staff for input about their professional development needs and experiences.
- Injury prevention education and resources were offered to funded providers as well as others across the community.
- Provider Open Labs offered individualized supports around program requirements, data entry, COVID-19 modifications, and how to access and use program data for continuous quality improvement.
- A virtual Summer Provider
 Onboarding informational session
 with 279 participants offered
 summer-only program providers
 guidance on Trust requirements as
 in-person programming returned.
- Evidence-based program training supports, especially related to how to adapt service delivery when subsets of children were quarantining due to COVID-19 exposure.
- About 500 participants attended each of our two virtual provider informational sessions in April and September. We discussed important issues around racial equity, diversity and inclusion. Providers shared highlights of their adapted programming successes and lessons learned. The Trust offered guidance on contracting, invoicing and service

delivery expectations. Each meeting included initiative-specific breakout sessions for questions and discussion.

Racial Equity, Diversity and Inclusion (REDI)/Social and Emotional

Wellness (SEW): In July of 2020, The Children's Trust participated in the YWCA's 21 Day Challenge, which incited intentional peer learning and training opportunities surrounding racial equity and social justice. During 2021, we launched the REDI Speaker Series to further engage in topics most requested from staff as well as address current community events. Through this series, Trust staff participated in monthly meetings led by guest speakers and cross-departmental peer learning groups known as Journey Teams. Trust staff also received REDI professional development support through Bridge Builders 305 on a biweekly basis. REDI/SEW professional development supports are in the process of being expanded to Trust providers and staff through Trust Academy in the coming year.

We are in the process of mapping available SEW online courses, live trainings and peer learning opportunities to support Trust staff, providers and the community in conjunction with promoting REDI. The Children's Trust, in collaboration with a team from UM Mailman Center for Child Development, met between Spring 2020 and Winter 2021 to develop a framework to guide our SEW investments in accordance with the broader REDI/SEW implementation plan.

Small Community-Based Organization (CBO) Capacity

Building: From March 2019 through March 2021, 18 small community-based organizations were funded through this capacity building initiative. Agencies participated in a series of virtual monthly workshops on topics such as courageous leadership,

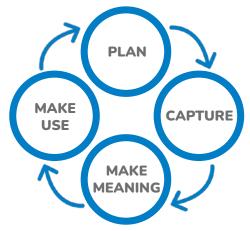
people-focused management, financial health and internal monitoring for improvement. Agencies also received funding and individualized coaching in areas they identified for improvement. Coaching topics included board development, communications/ marketing, evaluation/program quality, financial management, fundraising, grant writing assistance, human resources, use of technology for organizational efficiency, organizational culture, partnership development, and strategic planning. Last year, 526 coaching hours were received for a total of 1,009 hours throughout the twoyear initiative. All participants reported that the initiative was a worthwhile use of their time and cited specific improvements in their organization as a result of participating. Overwhelmingly, they found the capacity building program to be well-organized and highquality, with knowledgeable coaches, beneficial resources, useful learning techniques and relevant topics.

PROGRAM EVALUATION & COMMUNITY RESEARCH

Knowing and understanding factors related to children's well-being across Miami-Dade County's diverse neighborhoods, from their strengths and assets to their disadvantages and needs, requires community research. Program evaluation helps us understand and strengthen initiative performance. As a steward of public dollars, it is critical to ensure effective processes and tools for performance assessment, growth planning and connection to needed capacity development supports. The Children's Trust success depends on the success of funded providers.

The Children's Trust ensures the availability of key data and information to inform policy decisions in support of children and families in Miami-Dade County. Research and evaluation take

RESEARCH, EVALUATION & DATA TEAM FUNCTIONS



PLAN: Board strategic investments, community collaboration around results for children, data analysis master plan, and internal strategy.

CAPTURE: User-friendly data systems, participant-centered information, data quality and integrity, accessible through grids, dashboards, and reports and meaningful, actionable program, operational, and community data.

MAKE MEANING: Initiative-specific analysis, cross-initiative analysis, quantitative and qualitative methods, participatory input, interpretation and context, and content field knowledge.

MAKE USE: Compelling dissemination products about what works, specific to audience and purpose, build capacity of data users and stakeholders—staff, providers, board and community, and continuous learning and quality improvement action.

place at multiple levels – from county and sub-county community research to cross-site initiative-level program evaluation and individual contract-level performance metrics review. There is an emphasis on applying lessons from the field to incorporate best practices in Trust-funded programming, as well as on evaluating and continuously learning from our efforts and sharing that learning.

There is a focus on supporting evaluative thinking with data-driven discussions and decisions that drive impact. Critical thinking and curiosity to examine evidence lead to better judgments. Through these efforts, Trust staff and providers build the habits to identify assumptions, pose thoughtful questions, pursue deeper

understanding and make informed decisions for action.

Over the past year, The Trust has continued to strive to ensure we have data-informed discussions and decisions that increase our impact. Some specific examples are noted below.

- As part of our REDI efforts, we conducted 11 community listening sessions virtually in November and December 2020. There were eight provider sessions with 74 people representing 41 agencies (half were with direct service staff, half with leadership), and three youth/parent sessions with 14 Youth Advisory Committee (YAC) members and five parents.
- REDI follow-up sessions were conducted with listening session participants in March 2021 to reflect what we heard and share relevant actions and updates, following board discussion at the February board retreat.
- In coordination with programs and operations, we ramped up organization-wide Asana implementation for project management to realize work efficiencies and document repeating processes. This also included further development of our long-term five-year plan to map out funding cycles across initiatives and ensure adequate planning time is allocated for reflection, evaluation and implementation. All scheduled solicitations were released on time last year.
- We developed processes to ensure we incorporate the REDI lens into our competitive solicitations content.
- The team led initiative strategic planning efforts for Early Childhood Community Research Demonstration Projects, Family and Neighborhood

Support Partnerships, Trust Academy Program Quality Supports, and Innovation. These efforts included data analysis, internal and external stakeholder reflection meetings, and visioning for the future.

- We crafted Evaluation Frameworks to ensure more ongoing and robust program evaluation and initiative strategic planning guided by our theories of change, logic models and key evaluation questions/data analysis plans.
- Two surveys in January and July collected input from more than 15,000 parents of young children about their book club experience.
 We established a standard survey administration process through our book club system that leveraged email and text message notifications and survey raffle incentives.
 Response rates were 34 and 36 percent, respectively, for the two administrations.
- With cross-departmental input, the team developed and collected our first annual provider staff survey to inform the effectiveness and future rollout of provider quality supports. With a 34 percent response rate, we collected input from more than 1,500 provider frontline and management staff about their support needs and experiences.
- The Children's Trust is a key influencer within the SAMIS (Services and Activity Management Information System) Collaborative, driving new and innovative data collection functionality benefitting Children's Service Councils and partners throughout the state. In addition, The Children's Trust staff spearheaded the effort to re-allocate Collaborative members' fees, resulting in a significant reduction in costs this year with additional reductions over the next three years.

- We expanded access to data through sharing program metrics with our Trust Academy Partners who can now better tailor their supports to funded providers.
- We launched and trained a crossdepartmental Power BI Report Developers Collective and crafted style guide and chart templates that will open data access across all areas of The Children's Trust.

Research, data and program staff created initiative dashboards for Parent Club, School Health and Trust Academy.





The Miami-Dade IDEAS (Integrating Data for Effectiveness Across Systems) Consortium for Children

includes several leading systems that impact early learning outcomes, including The Children's Trust, the Early Learning Coalition of Miami-Dade/ Monroe, the Miami-Dade County Community Action Agency and Human Services Department Head Start/ Early Head Start Program, Miami-Dade County Public Schools, and the University of Miami. Collectively, partners provide early childhood services to more than 80 percent of young children residing in the county prior to kindergarten. This integrated data system aims to improve coordinated early childhood research, practice and policy, and to support school readiness and early school success for all young children, especially those most vulnerable to negative neighborhood and social determinants.

Last year, the consortium applied for and received two national grants. A two-year Robert Wood Johnson Foundation grant for equity-focused policy research will examine access to early learning resources and family strengthening supports in Miami-Dade County, in collaboration with the University of Florida Anita Zucker Center for Excellence in Early Childhood Studies and the Sunshine State Early Childhood Information Portal. This work will facilitate evaluation of our Thrive by 5 Quality Improvement System,

along with the intersection with families' use of cross-sector support programs for nutrition (SNAP), family income (TANF) and housing benefits. Additionally, a three-year Spencer Foundation research-practice partnership grant will enable collaborative research for educational change that will strengthen our Miami-Dade early learning partnership.

INNOVATION FUND

Innovation is a driver of growth and for developing solutions to persistent economic and social challenges. While evidence-based programs yield proven results when implemented

with fidelity, there is also a need for practice-based innovation to identify and address new or evolving social problems. The innovation fund pilots new ideas, strategies, methods and partnerships not previously utilized in our diverse community to promote effective and equitable opportunities for vulnerable populations of children to thrive. By offering the opportunity to identify an issue, develop a potential solution and implement a strategy, The Children's Trust hopes to build on existing community assets, encourage collaboration and promote the sustainability of successful projects. Last year's funding prioritized proposals that addressed racial inequity or social injustice impacting children and families and/or supported children and families in navigating the long-term effects of COVID-19. The board approved 22 innovation contracts, for total funding of \$1,645,000, which began in January 2021. Some examples of funded projects are noted below.

Friends of The Underline developed the Budding Entrepreneurs program, which established a foundation







for innovation, engagement and collaboration. The debut of small business incubator kiosks in The Underline's first phase, the Brickell Backyard, empowers students with a platform to test and apply their creative vision and business concepts in the real world. Ten Budding Entrepreneurs were selected through Miami-Dade College's Dual Enrollment program and in most cases are rising high school juniors and seniors. Participating high schools include Booker T. Washington, Miami Jackson, Miami Edison, Miami Springs and Coral Gables Senior. This program led to the launch of eight new businesses in Miami and more than 320 hours worked on The Underline. In addition, 92% of students demonstrated increased knowledge and skills on business start-up, project development, marketing and other business basics.

Juggerknot Theatre Corporation

launched Miami Bus Stop Stories, a virtual, immersive theatre program innovating virtual education opportunities in schools. This program takes middle and high school students on a virtual journey with live actors, while highlighting historical events in Miami that contributed to racial inequities and social injustices that are still experienced today. Students log in to meet other participants at a virtual "bus stop." They are virtually "picked up" and "driven" by a bus driver (actor) guiding them to their destinations in Miami neighborhoods of Coconut Grove, Little Haiti and Liberty City. During this drive, hyper-local Miami history is shared. Students experience settings such as a storefront or home of a neighborhood resident. Each scene demonstrates the day-to-day life experience of someone in the neighborhood during a particular time in history. Through this experience, students learn about the events, impact, struggles and perspectives

of different parties involved in that place and time. Following the show, the students engage in a facilitated discussion through a talk-back with the actors.

Opa-Locka Community Development

Center implements BoxJoy, which is a 12-month "out-of-the-box" holistic program to address isolation and mental wellness related to the COVID-19 pandemic. It is focused on children and families who lack adequate technology, access to social activities and/or services. BoxJoy is a monthly subscription box that puts family mental health and bonding at the forefront. Participants receive ideas and materials for "joyful activities" to combat family isolation and build relationships. From January through September, the program enrolled 55 families with 137 children. Families received 168 monthly mental wellness calls and face-to-face interactions. totaling 1.320 hours, that have allowed families to share their experiences in a safe setting, develop supportive relationships and determine their psychological needs.

Sundari Foundation launched "Lotus Village Voices" as an exploratory educational, therapeutic and creative arts program and vodcast in an all-new recording studio at Lotus Village. The project seeks to enhance creative expression through personal storytelling, spoken word, song, poetry, music and performance by children and families who have too often survived by being invisible, so that they can be heard, seen and appreciated, within Lotus Village and beyond. Participation builds confidence and self-esteem among participants and encourages positive social interactions and relationships. The vodcast also serves to raise awareness of children with no place to call home and their need for safe, supportive shelter in times of transition.



Agencies may be funded to provide multiple programs and may also fund additional agencies as subcontractors. For a complete list of funded programs, see (www.thechildrenstrust.org/HowWeFund).

1 World Learning Center 5000 Role Models of **Excellence Project**

93rd Street Community **Development Corporation**

A Gift from Heaven Child Care

A Learning Day Care Center for Kids

A Magical Learning Center

A Mother's Care Learning Center

A Sunny Start Preschool I & II

A Worthy Cause Above and Beyond Learning Daycare

Abundant Living Citi Church

Achieve Miami

Adrienne Arsht Center for the Performing Arts of Miami-Dade County

Adults Mankind Organization

Advocate Program

After School Film Institute

Agape 4 Orphans International

Albert C Pierre Community Services

Alhambra Orchestra

Always Children Day Care

Amazing Learning Academy I & II

American Children's Orchestras for Peace

Americans for Immigrant Justice

America's Little Leaders Christian Academy

Amerikua Permaculture

Amigos Together for Kids

AmplifyME

Ana M Gomez Family Child Care Home/Learn N Play

Academy

Anderson Large Family Child

Care Home Andrew Toffoli

Arts Foundation

Angels Love & Care Arc Project Thrive #4 Area Stage Company

Arias Large Family Child Care Home

Arleen Home Daycare

Armour Dance Theatre

Arts Ballet Theatre of Florida

Arts for Learning

ArtSouth

ASPIRE To

Avenues of Excellence

Ayuda

B & G Pre School Barry University

Be Strong International

Beacon Hill Preparatory

School

Beautiful Beginnings Preschool & Davcare

Belafonte TACOLCY (Advisory Committee of Liberty City Youth)

Believers of Authority Ministries

Bell Large Family Child Care Home

Bethany Child Development

Center II

Bethel Apostolic Temple Big Brothers Big Sisters

Big Ideas Educational Services

Bilingual School of Business & Performing Arts

Bola Child Care & Learning

Boringuen Health Care Center

Boys & Girls Club of Miami-Dade

Branches

Brazilian Voices

Breakthrough Miami **Bright Futures Preschool**

Bright Star Academy Day Care

Bright Steps Academy

Building Tools Learning Center

Bumble Bee Daycare & Learning Center

Cabrera Large Family Child

Care Home

Cannonball Youth Club

Carlmar

Carmen Yesan Large Family Child Care Home

Carol City Early Learning

Center

Carousel Learning Academy

Carousel of Angels Casa Valentina Catalyst Miami

Catholic Charities

Celebrity Kids Club of Miami Gardens

Center for Black Innovation

Center for Family and Child Enrichment

Center for Virtual & Community Advancement

Centro Campesino Farmworker Center

Centro Mater Change LAB

Charming Kids Preschool

Children of Destiny Learning Academy

Children of Inmates

Children's Bereavement

Center

Children's Forum

Children's Home Society

Children's Paradise Academy II

Children's Paradise Learning Center 1, 2, 3 & 4

Children's Village/The Resource Room

Cinderella Nursery

Citrus Health Network

City of Hialeah City of Homestead

City of Miami

City of Miami Beach City of Miami Gardens

City of North Bay Village

City of North Miami City of North Miami Beach

City Theatre

Claudia Aguilar Large Family Child Care Home

CMB Visions Unlimited

Coalition of Florida

Farmworker Organization/ **COFFO**

Coconut Grove Optimist

Foundation Code Explorers

Code/Art

Commonwealth Institute

Communities In Schools of Miami

Community Coalition

Community Health of South

Florida

Community Youth Against Violence

Concerned African Women

ConnectFamilias

Coral Gables Congregational

Church

Cortney Vega Sports Athletic

Foundation

Country Club Children's

Education Center

Countryside Early Learning Center

Dalia Fernandez Large Family Child Care Home

Dance Center of Florida

Danish V. Williams Family

Child Care Home Dave and Mary Alper JCC

Daysi Milo Family Child Care

Home

Deering Estate Foundation

Dibia Dream

Discovery Years Child Care

Center Diva Arts and Entertainment

Dr. Martin Luther King Jr. Parade and Festivities

Committee Dream In Green Due To Arts

Early Childhood Quality

Consultant

Early Enrichment Center

Early Learning Center

Early Learning Coalition of Miami-Dade/Monroe Easterseals South Florida **Educate Tomorrow**

Einsteins Learning Center 1

El Ingenio

Elite Scholars Learning Center

Empowering Youth

Encouraging Dreamers Breaking Barriers

enFamilia

Evolutionary Arts Life Foundation

Excel Kids Academy

Excelsior Prep Academy

Preschool

Faith Center for Girls

Family & Children Faith Coalition

Family Action Network Movement (FANM)

Family Central

Family Christian Association of America

Family Resource Center of South Florida

Fantasy Theatre Factory

Fantasyland Learning Center Faralla Large Family Child

Care Home

Federation of Families, Miami-Dade Chapter

First Serve Miami

First Step Champions

Fit Kids of America

Five Star Learning Center Corp

Fl Academy Corp

FLIPANY

Florida Department of Health

Florida Film Institute

Florida Health Justice Project

Florida International University

Flota

FOCAL (Foundation of Community Assistance &

Leadership)

Friends of the Bass Museum Friends of the Underline

Friendship Circle of Miami Future Leaders Academy

GableStage

Gandara Large Family Child Care Home

Gang Alternative

Garden of Light Academy

Genesis Hopeful Haven Girl Scouts of Tropical Florida

Girls of Transformation Mentoring Program

Gloria Sanguintin Large Family

Child Care Home

Golden Apple Academy Gospel Tabernacle Child Care

Goulds Coalition of Ministers

and Lay People

Grace Christian Preparatory Grace United Learning Center

Great Expectations Learning

Center

Greater Goulds Optimist Club

Greater Love Day Care

Greater Love Full Gospel

Baptist Church

Greater Miami Youth for Christ

Greater Miami Youth Symphony

Greater St. Matthews

Holiness Church

Grettel Carreno Large Family Child Care Home

Ground Game Training

Growing Angels

Growing Treasures Learning

Center 2

Guitars Over Guns

Hanan's Academic Development Center

Handling Risky Business

Happy Dreams Learning Center

Happy Garden Learning Daycare Center

Happy Hearts Daycare

Happy Kids Child Care Happy Memories Learning

Center Corp

Hard Knocks Foundation

Harriett Holmes Large Family Child Care Home

Haute' Education

Hernandez Family Child Care Home

His House Children's Home

Historical Association of Southern Florida

Homestead Christian Academy

Homestead YMCA Preschool

Honey Bee's Garden Daycare

Honey Shine

Hope Heart & Home

Hosanna Community

Foundation

I Want to be a Dancer Foundation

ICU Baby

IFCM

Iglesia Metodista Unida Coral Way-United Methodist

Church

Iliana's Family Child Care

Home

Ingrid's Family Daycare

Inspiring Community Health

Institute For Child & Family Health

Interamerican Learning Center

International Bilingual

Preschool International Children's

Academy

Irena Rodriguez Family Child Care Home

Ismary Capote Family Child Care Home

It's A Small World Academy

It's A Small World Learning Center II, IV, V & VII

Jean Piaget Academy

Jenny Pena Large Family Child Care Home

Jessie Trice Community Health Center

Jewish Community Services of South Florida

Jitta Bug Learning Center Joann's A Place of Refuge

Johnson & Johnson Infant/ Toddler Care

Jonathan Spikes Foundation

Jordan Family Child Care Home

Jordan Grove Missionary **Baptist Church**

Juana Rodriguez Family Child Care Home

Judah Christian Center Ministries

Juggerknot Theatre Corporation

Just Kids Centers 124 & 142 8th St

K.K.L.B. Learning Center

Karen Peterson and Dancers

Katerine Uribe Large Family Child Care Home

Kayleen's Learning Center

Kerube's Korner PreK of Coral Gables

Ket and Ray Friendly Christian Preschool

Key Biscayne Community

Foundation Kiddie Corner Academy

Kiddy Academy

Kids Club Academy

Kids Colors Learning Center

Kids Day Care & Kindergarten

Kid's Haven Academy

Kids In Action Day Care Kindergarten

Kids Land Day Care

Kid's Land Family Day Care

Kids Learning Center of South

Dade 1. 2 & 3

Kids N Touch Academy Kids Paradise Child Care &

Learning Center

Kids R Us Kids R Us Day Care Corp

Kids Rainbow Learning

Center II

Kids Small World Learning Center

Kids Zone Day Care Center

Kidsville Learning Center

Kidworks USA

Kidz Rainbow Learning Center

KinderCare Learning Center KinderKids Learning Center &

Preschool II

Kingdom Academy

Kiwanis Foundation of

North Dade

Knowledge Builders of Florida

Kristi House

L.O.T. El Little Innovators Learning Academy

La Casita Daycare and Learning Center

La Petite Academy 3

La Scala Musikids Learning Center

La Scala L'Enfant Learning Center

La Viña Del Señor

Lago Mar Pre-School I & II

Las Americas Day Care Center Lawyers For Children America

Le Jardin Head Start Program Leadership Learning Center at

St. John Bosco

Learn & Play Preschool

Les Ailes Du Desir Foundation Liberty Academy Daycare and

Preschool

Liberty City Optimist Club Li'l Abner Foundation

Lincoln-Marti: 8UJ, 9CZ, 9TM, LM1, LM3, LM5, LMA, LNV, LMK, LMT905, 9JV, LM9, LMC

Linda Magers Large Family Child Care Home

Lisa Williams Large Family Child Care Home

Liset Laurencio Family Child Care Home

Little Angel Academy

Little Beginners

Little Big Planet Learning Center

Little Children's Learning Academy

Little Dolphins Day Care Center 1 & 2

Little Genius Learn and Play Little Heroes Academy Corp.

Little Kids Learning Center 1

Little Kingdom Child Care Center II

Little Me Learning

Little Ones Academy Corp

Little Red School House of Homestead

потпеѕсеас

Little Star Day Care Homestead Little Stars Learning Center

Little Starz Academy

Little Steps Child Care & Preschool

Little Tigers of Miami Gardens Little Treasures of Homestead Daycare

Little Village Child Care & Learning Center

Little Yvena's Garden Learning World Center

Locust Projects

Lorraine R Abrahams Large Family Child Care Home

Los Pinos Nuevos Christian Schools Corp

Love Thy Kids Academy I Lovely Stars Child Care

Macedonia Community Outreach Ministries

Madelyn Learning Academy Magic Kids Learning Center II

Mahogany Youth Corporation Maldonado Large Family Child

Care Home Maranatha Child Development Center

Margarita Rodriguez Large Family Child Care Home

Margaritas 2 Child Care Home Maria Hernandez Large Family

Maria Paredes Large Family Child Care Home

Child Care Home

Marjory Stoneman Douglas Biscayne Nature Center

Memorial Temple Early Childhood Education

Merry Poppins Daycare Kindergarten

Mexican American Council Mi Mundo Feliz Child Care Home

Miami Bridge Youth & Family Services

Miami Children's Initiative Miami Children's Museum

Miami City Ballet

Miami Dade College Miami Dade College

Foundation

Miami-Dade State Attorney's Office

Miami Dance Project

Miami Diaper Bank

Miami Homes For All

Miami Lighthouse for the Blind and Visually Impaired

Miami Music Project

Miami New Drama

Miami Stage Company/Miami Children's Theater

Miami Theater Center

Miami Youth Garden

Miami-Dade County

Miami-Dade Family Learning Partnership

Miami-Dade Public Library System

Michael-Ann Russell Jewish Community Center

Mickey Mini Miracles Academy

Miladys Ortiz Family Child Care Home

Mind & Melody

Mini Me Day Care Learning Center II & IV

Mission of God Academy

Mrs. Alvarez's Family Child Care Home

Ms. Claudia's Village Academy

Multi-Ethnic Youth Group Association/MEYGA

Museum of Contemporary Art

Musicall
My Child's Dreams

My First School

My First School

My Little Angels Day Care Center

My Little World

My World Learning Center

Naida Gonzalez Large Family Child Care Home

Naranja Prep Academy Annex Naranja Ravens Athletic Club

National Alliance on Mental Illness (NAMI) Miami Dade County

National Black Child Development Institute

Network For Teaching Entrepreneurship/NFTE

New Hope Development Center

New Horizons Community Mental Health Center

New Jerusalem Community Development Corporation

New Wave Learning Centers

New World Symphony

Nicklaus Children's Hospital

Norma Rodriguez Large Family Child Care Home

North Dade Regional Academy

Nova Southeastern University

Odalis Gonzalez Large Family Child Care Home

O'farrill Learning Center

OIC of South Florida

On the Horizon Learning Center & Dance Studio

Oolite Arts

Opa-Locka community Development Corporation

Optimist Foundation of Greater Goulds Florida

Oraima Gandara Family Child Care Home

Orozco Family Child Care Home

Our Little Hands of Love

Overtown Children & Youth Coalition

Overtown Optimist Club

Overtown Youth Center

Pamela Taylor Day Care Center

Parent To Parent of Miami

Parks Foundation

PATH: Preserving Archiving & Teaching Hip Hop

Peace CDC

Perez Art Museum Miami

Peter Pan Childcare/Two

Angels Corp

PFA Charities

Philanthropy Miami

Pink and Blue Children's

Academy

Pinnocchio Day Care

Play ABC Academy
Play and Learn Child Care

Center 1, 2 & 3

Play and Read Academy Precious Little Angels Day

Care Learning

Precious Little Steps Learning Center

Precious Smiles Preschool

Preschool Curly Kids

Principitos Learning Child Care

Prosperity Social Community **Development Group**

P-SWAP Mentoring and Swim Organization

Public Health Trust

Quality Consulting and

Research Group Radical Partners

Read2Succeed

Reading & Math's Florida

Reading Corps

Reagan Educational Academy

Recapturing the Vision International

Redlands Christian Migrant Association/RCMA

Regis House

RER Consulting Enterprise

Reyes Large Family Child Care Home

Richmond-Perrine Optimist

Rigaudon Large Family Child

Care Home

Rise Up 4 Change

Rosalphanie Child Care 1

Rubia Arias Family Child Care Home

Rufo The Kangaroo Integral Center

RV Little Giant Day Care Center

S.E.E.K. Foundation

Saint Martha Concerts & Cultural Affairs

Sant La Haitian

Neighborhood Center

SBC Community

Development Corporation

Seminole Cultural Arts Theatre

Seraphic Fire

Shake-A-Leg Miami Shane Learning Center Shepherd of God Christian Academy

Sheves of Miami Learning Center 1, 3 & 4

Shining Light Childcare **Development Center**

Simone's Just Dance

Performing Arts Dance Studio

South Florida Autism Center

South Florida Center for Percussive Arts

South Florida Foster and Adoptive Parents Association

South Florida Youth Symphony

South Temple Empowerment

Southern Scholarship Foundation

Sowing Hearts Academy

Sparks Day Care

Sports Konnect

Springview Academy

Springview Academy of Hialeah

Sprout Kids Academy

St. James Economic Development

St. Alban's Child Enrichment Center

Star Student Success Academy

Stars Learning Day Care I & II

Step Above Academy

Steps for Learning Preschool Center Corp

Steve's Academy

Student Aces

Sundari Foundation's Lotus Village

Sunflowers Academy

Super Kids Christian Day Care

Superhero Leadership

Academy

Su's Creative Corner Preschool 1 & 2

Teen Upward Bound

Teens Exercising Extraordinary

Success/TEES Teeter Tots Childcare and

Learning Center

The 2nd House Day Care & Preschool 4

The Advent School Academy

The Advocacy Network on Disabilities

The Alliance for GLBTQ Youth

The Arc of South Florida

The Bright Days Preschool 1 & 5

The Carter Academy I & II

The Children's Voice Chorus

The Dance NOW! Ensemble The East-West Foundation

The Education Fund

The Gymnastics Academy

The Home Team

The Kids Academy Preschool

The Learning Center for Kids

The Learning Corner Academy

The Little Lighthouse Foundation

The Melissa Institute for Violence Prevention and

Treatment The Miami Foundation

The Motivational Edge

The Murray Dranoff Foundation

The Opera Atelier

The Pumpkin Share 1 & 4

The Resource Room Child Care and Learning Center

The Salvation Army

The START Program/Striving to attain Remarkable Teens

Thumbelina Learning Center I, $II, III, \lor \& \lor II$

Thy Kingdom Kids Learning Academy Corp 1

Tiger & Dragon Miami

Tiny Kingdom Learning Center

Tiny Steps Daycare Learning Center

Tiny Steps Preschool Tiny Town Day Care Center

Tiny Town Development Center

Tiny Tykes Academy

Tops Christian Academy Tots R Us Christian Preschool

Touching Miami with Love Town Center Pre-school

Town of Cutler Bay

Tradisyon Lakou Lakay

Training & Implementation Associates

Trayvon Martin Foundation

Trinity Church

U Turn Youth Consulting

U.S. Soccer Foundation

Unique Kids Preschool

United Community Options of South Florida

United Way of Miami-Dade

UniverCity Early Learning Center

University of Miami

University of Wynwood

Urban League of Greater Miami

Urgent

Valrine Cato Family

Child Care Home Victoria's Playhouse

Day Care & Pre-K Village Learning Center

Village of Allapattah YMCA

Preschool

Villar Family Child Care Home

Voices for Children/Guardian Ad Litem

Watch Me Grow Learning

Center I, II & III Waterston Large Family Child

Care Home WELS System Foundation

West Perrine Community **Development Corporation**

Women's Fund of Miami-Dade

World Literacy Crusade

World To Grow Learning Center

Wynwood Learning Center II & III

Yasbel Lopez-Acevedo Large Family Child Care Home

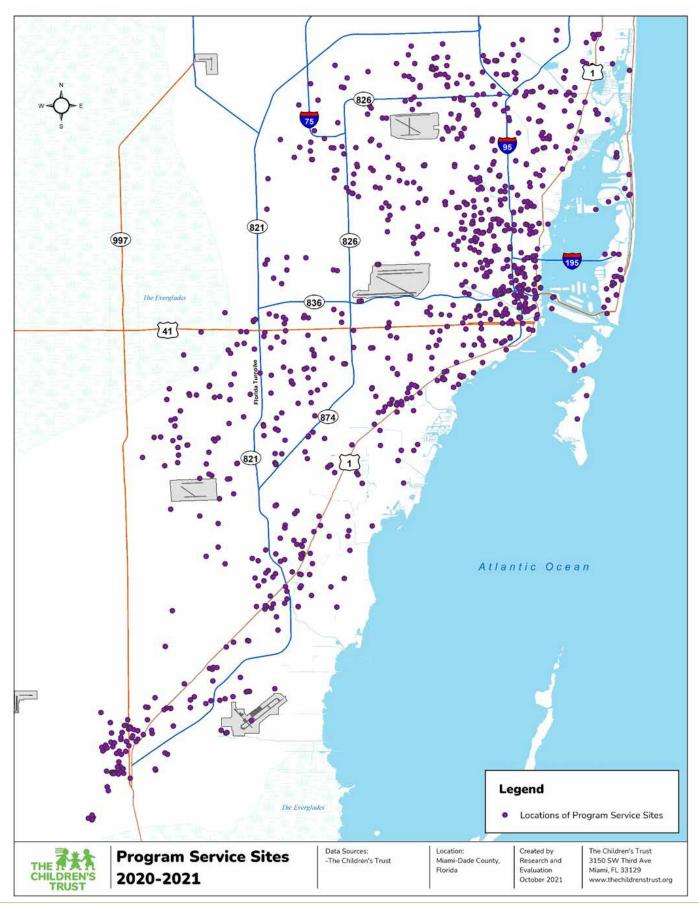
Yennys Perez Family Child

Care Home Yin Yang Academy

YMCA Miami Young Excellent Scholar

YWCA Miami

Academy



COMMUNITY RESULTS & INDICATORS

	Miami-Dade Previous Value (Year)	Miami-Dade Most Recent Value (Year)	Change Between Years	State of Florida Most Recent Value	National (US) Most Recent Value
CHILDREN ATTEND QUALITY CHILD CARE					
Child care programs participating in Thrive by 5 QIS ¹	24% (2020) 312 programs	24% (2021) 292 programs	_	not comparable	not comparable
Children attending Thrive by 5 QIS child care programs ¹	23,636 (2020)	24,842 (2021)	1	not comparable	not comparable
Thrive by 5 QIS early care & education staff with 60 credits/ associates or higher degree ²	1,377 staff (2020)	1,473 staff (2021)	1	not comparable	not comparable
Thrive by 5 QIS child care programs at the highest quality levels (tier $4/5$) 1	24% (2020)	39% (2021)	1	not comparable	not comparable
CHILDREN ARE SUPPORTED BY NURTURING AND	INVOLVED	PARENTS			
Children in households with secure parental employment (children with at least one resident parent employed full-time) ³	64% (2018)	65% (2019)	1	70% (2019)	74% (2019)
Children in families that eat meals together everyday ⁴	68% (2013)	36% (2018)	V	not comparable	46% (2018)
Children in food insecure households ⁵	16% (2018)	14% (2019)	1	17% (2019)	15% (2019)
Child maltreatment rate (per 1,000 children) ⁶	2.8 (2018)	2.2 (2019)	4	6.6 (2019)	8.9 (2019)
Rate of unintentional child injuries resulting in hospitalization (per $100,000$) ⁷	137 (2017)	115 (2018)	4	166 (2018)	146 (2019)
Children living in safe neighborhoods ¹⁷	81% (2018)	82% (2020)	1	not available	not available
CHILDREN ARE READY FOR KINDERGARTEN					
Kindergartners "Ready for Kindergarten" (Star Early Literacy Assessment) ⁸	58% (2019)	71% (2020)	1	57% (2020)	not comparable
STUDENTS ARE SUCCEEDING ACADEMICALLY					
Elementary students attending school regularly (< 10% absences annually) 18	93% (2019)	91% (2020)	4	not available	not available
Middle students attending school regularly (< 10% absences annually) 18	91% (2019)	89% (2020)	4	not available	not available
High school students attending school regularly (< 10% absences annually) 18	84% (2019)	82% (2020)	4	not available	not available
3rd grade students reading at a satisfactory or higher level (FSA ELA exam) 8	60% (2019)	57% (2021)	4	54% (2020)	not comparable
4th grade students reading at or above the basic level (NAEP Reading exam) ⁹	76% (2017)	71% (2019)	4	70% (2019)	66% (2019)
8th grade students reading at or above basic level (NAEP Reading exam) ⁹	72% (2017)	72% (2019)	_	72% (2019)	72% (2019)
8th grade students' math scores at or above basic level (NAEP Math exam) ⁹	61% (2017)	64% (2019)	1	66% (2019)	68% (2019)
CHILDREN REGULARLY ACCESS MEDICAL, DENTA	L AND BEH	AVIORAL HI	EALTH CAI	RE SERVICES	S
Children who regularly access medical services ¹⁹	92% (2018)	76% (2020)	4	not available	77% (2020)
Children who regularly access dental services ¹⁹	84% (2018)	69% (2020)	4	not available	72% (2020)
Children who needed mental health services in the past year ¹⁹	17% (2018)	12% (2020)		not available	17% (2020)
Children who have health insurance ³	92% (2018)	93% (2019)	^	93% (2019)	95% (2019)
Children who have been screened for growth & development with BMI (grades 1, 3 & 6) ¹⁰	85% (2018)	88% (2019)	1	97% (2019)	not available
Children who have a been screened for vision (grades 1, 3 & 6) ¹⁰	86% (2018)	86% (2019)	-	96% (2019)	not available
Kindergartners with required immunizations ¹¹	97% (2019)	100% (2021)	1	80% (2021)	not available

COMMUNITY RESULTS & INDICATORS

	Miami-Dade Previous Value (Year)	Miami-Dade Most Recent Value (Year)	Change Between Years	State of Florida Most Recent Value	National (US) Most Recent Value
CHILDREN HAVE HEALTHY LIFESTYLE HABITS FOI	R EATING, S	LEEPING A	ND PHYSIC	AL ACTIVIT	Y
Middle school students describing themselves as being a healthy weight ¹²	74% (2015)	73% (2017)	•	73% (2019)	not available
High school students describing themselves as being a healthy weight ¹²	70% (2015)	70% (2017)	_	68% (2019)	68% (2019)
Middle school students meeting recommended levels of physical activity ¹²	51% (2015)	49% (2017)	4	46% (2019)	not available
High school students meeting recommended levels of physical activity ¹²	36% (2015)	34% (2017)	4	39% (2019)	23% (2019)
Teenagers who regularly eat vegetables ¹²	17% (2015)	11% (2017)	4	13% (2019)	14% (2019)
Teenagers who regularly eat fruits ¹²	24% (2015)	17% (2017)	4	28% (2019)	29% (2019)
High school students who get the recommended amount of sleep on school nights 12	20% (2015)	16% (2017)	4	20% (2019)	22% (2019)
CHILDREN BEHAVE APPROPRIATELY IN SCHOOLS	, HOME AN	D СОММИN	ITIES		
Children who have behavioral/conduct problems ⁴	not available	12% (2018)		not available	5% (2018)
Youth arrested for crimes (per 1,000 youth ages 10 to 17 years) ¹³	5 (2020)	3 (2021)	*	16 (2020-21)	not available
Youth who vape ¹⁴	26% (2020)	23% (2021)	4	23% (2021)	20% (2020)
Middle school students who have ever drunk alcohol ¹²	28% (2015)	32% (2017)	1	24% (2019)	not available
Middle school students who have ever used marijuana ¹²	9% (2015)	9% (2017)	-	9% (2019)	not available
High school students who currently drink alcohol ¹²	38% (2015)	29% (2017)	+	26% (2019)	29% (2019)
High school students who have ever used marijuana ¹²	33% (2015)	34% (2017)	1	35% (2019)	37% (2019)
YOUTH SUCCESSFULLY TRANSITION TO ADULTHO	DOD				
Teen birth rate (per 1,000 15–19-year-old females) ¹⁵	11 (2019)	10 (2020)	4	15 (2020)	17 (2019)
Youth who feel persistently sad ¹²	25% (2015)	30% (2017)	1	34% (2019)	37% (2019)
Students graduating within four years of entering 9th grade ⁸	86% (2019)	90% (2020)	1	90% (2019-20)	85% (2018-19)
Connected youth (16–19-year-olds who are in school and/or employed) ³	92% (2018)	92% (2019)		93% (2019)	93% (2019)
Youth homicides by firearms ¹⁵	16 (2019)	31 (2020)	1	174 (2020)	not available

LEGEND



positive change



no significant change



negative change

COMMUNITY RESULTS & INDICATORS

CROSSCUTTING FACTORS			
	MIAMI-DADE	FLORIDA	UNITED STATES
DISTRIBUTION OF CHILDREN BY AGE- ALL CHILDREN (BIRTH TO 17 YEARS)	548,008	4,115,878	72,235,700
Annual births (2020) ¹⁵	27,663	209,645	3,613,647
Under 6 years (2019) ³	34%	32%	32%
6-11 years (2019) ³	32%	33%	34%
12-17 years (2019) ³	34%	35%	34%
DIVERSITY OF CHILDREN BY RACE/ETHNICITY (2019)			
Hispanic ³	64%	31%	25%
White, non-Hispanic ³	14%	42%	51%
Black ³	20%	20%	14%
All other ³	2%	7%	10%
CHILDREN WHO ARE FOREIGN BORN AND/OR WITH FO	REIGN-BORN PAF	RENT(S) (2019)	
Child is foreign born ³	13%	6%	3%
Child has one or two foreign-born parent ³	69%	34%	26%
PRIMARY HOME LANGUAGE COMPETENCIES (2019)*			
Children (ages 5-17) speak only English at home ³	25%	71%	78%
Children (ages 5-17) speak Spanish at home ³	66%	21%	13%
FAMILY TYPE (2019)			
Children in married-couple families ³	57%	61%	66%
Children in female householder families ³	32%	29%	25%
Children in male householder families ³	11%	10%	9%
FAMILY POVERTY STATUS (2019)			
Children in families with income less than 100% poverty level ³	22%	19%	18%
Children in families with income between 100-199% of poverty level ³	28%	25%	21%
Children in families with income greater than 200% poverty level ³	50%	56%	61%
CHILDREN WITH SPECIAL HEALTH CARE NEEDS/ CHILD	REN WITH DISAB	ILITIES (2021)	
M-DCPS students with disabilities ¹⁶	12%		

*9% speak a primary language at home other than English or Spanish (includes 41 other Indo-European, Asian and Pacific Island and other

languages)

The Children's Trust 2021 Annual Report

END NOTES

- 1. McEachin, A., Augustine, C. H., & McCombs, J. (2018). Effective summer programming: What educators and policymakers should know. American Educator, 42(1), 10.
- 2. Smith, E.P., Witherspoon, D.P., & Lei P. (2021). The "haves, have some, and have nots": A latent profile analysis of capacity, quality, and implementation in community-based afterschool programs. Prevention Science, 22, 971–985.
- 3. National Summer Learning Association (2016). Smarter summers, brighter futures.
- 4. State of afterschool & summer learning in florida florida afterschool network. (October 2019). Retrieved from http://www.myfan.org/state-of-afterschool-summer-learning-in-florida/
- Substance Abuse and Mental Health Services Administration, Center for Behavioral Health Statistics and Quality. (September 11, 2020). The 2019 Detailed Tables. Retrieved from https://www.samhsa.gov/data/report/2019-nsduh-detailed-tables
- 6. Arenson, M., Hudson, P. J., Lee, N., & Lai, B. (2019). The evidence on school-based health centers: A review. Global Pediatric Health, 6, 2333794X19828745. doi:10.1177/2333794X19828745.
- 7. Ruderman, M. (2016). Children's vision and eye health: A snapshot of current national issues (1st ed.). Chicago, IL: National Center for Children's Vision and Eye Health at Prevent Blindness. Retrieved from https://preventblindness.org/wp-content/uploads/2016/03/Childrens_Vision_Chartbook_F.pdf
- 8. Centers for Disease Control and Prevention (2019). Oral health surveillance report: Trends in dental caries and sealants, tooth retention, and edentulism, United States, 1999–2004 to 2011–2016. Atlanta, GA: Centers for Disease Control and Prevention, US Dept of Health and Human Services.
- 9. Rebelo, M. A. B., Rebelo Vieira, J. M., Pereira, J. V., Quadros, L. N., & Vettore, M. V. (2019). Does oral health influence school performance and school attendance? A systematic review and meta-analysis. International Journal of Pediatric Dentistry, 29(2), 138-148. doi:10.1111/jpd.12441.
- 10. Sherman, A., Mitchell, T. (2017). Economic security programs help low-income children succeed over long term, many studies find. center on budget and policy priorities. Retrieved from https://www.cbpp.org/research/poverty-and-inequality/economic-security-programs-help-low-income-children-succeed-over
- 11. Centers for Disease Control and Prevention, National Center for Injury Prevention and Control. (n.d.). Leading causes of non-fatal injury reports 2000-2019. Retrieved from https://wisqars.cdc.gov/nonfatal-leading
- 12. Florida Department of Health, Bureau of Community Health Assessment. (n.d.). Retrieved from https://www.flhealthcharts.gov/ChartsReports/rdPage.aspx?rdReport=ChartsProfiles.NonFatalEDVisitsProfileDASHBOARD
- 13. Florida Department of Health, Bureau of Community Health Assessment. (n.d.). Retrieved from https://www.flhealthcharts.gov/ChartsReports/rdPage.aspx?rdReport=ChartsProfiles.NonFatalInjuryHospitalizationsProfileDASHBOARD
- 14. Florida Department of Health, Bureau of Community Health Assessment. (n.d.). Retrieved from https://www.flhealthcharts.gov/ChartsReports/rdPage.aspx?rdReport=ChartsProfiles.InjuryProfileDASHBOARD
- 15. Florida Department of Health, Bureau of Community Health Assessment. (n.d.). Retrieved from https://www.flhealthcharts.gov/ChartsReports/rdPage.aspx?rdReport=LeadingCausesofFatalInjury.Dashboard
- 16. Finders, J. K., Díaz, G., Geldhof, G. J., Sektnan, M., & Rennekamp, D. (2016). The impact of parenting education on parent and child behaviors: Moderators by income and ethnicity. Children and youth services review, 71, 199-209.
- 17. Bruner, C. (2017). ACE, place, race, and poverty: Building hope for children. Academic pediatrics, 17(7), S123-S129.
- 18. Bethell, C., Jones, J. & Gombojav N. (2019). Positive childhood experiences and adult mental and relational health in a statewide sample. JAMA Pediatrics, 173(11), e193007. doi:10.1001/jamapediatrics.2019.3007.
- 19. Carter, B., Paranjothy, S., Davies, A., & Kemp, A. (2020). Mediators and effect modifiers of the causal pathway between child exposure to domestic violence and internalizing behaviors among children and adolescents: A systematic literature review. Trauma, Violence, & Abuse, 1524838020965964.
- 20. Annie E. Casey Foundation (2016). A shared sentence: The devastating toll of parental incarceration on kids, families and communities. Retrieved from http://www.aecf.org/resources/a-shared-sentence/
- 21. Child Welfare Information Gateway (2016). Rights of youth in foster care. Retrieved from https://www.childwelfare.gov/topics/systemwide/youth/resourcesforyouth/rights-of-youth-in-foster-care/
- 22. American Immigration Council (2015). A guide to children arriving at the border: Laws, policies and responses. Retrieved from https://www.americanimmigrationcouncil.org/research/guide-children-arriving-border-laws-policies-and-responses
- 23. McDonald, K. (2018). Social support and mental health in LGBTQ adolescents: A review of the literature. Issues in mental health nursing, 39(1), 16-29.
- 24. Dovgan, K. N., & Mazurek, M. O. (2018). Differential effects of child difficulties on family burdens across diagnostic groups. Journal of Child and Family Studies, 27(3), 872-884. doi:10.1007/s10826-017-0944-9.
- 25. Zan, H., Zan, H., Scharff, R. L., & Scharff, R. L. (2015). The heterogeneity in financial and time burden of caregiving to children with chronic conditions. Maternal and Child Health Journal, 19(3), 615-625. doi:10.1007/s10995-014-1547-3.

END NOTES

- 26. Bruner, C. (2017). ACE, place, race, and poverty: Building hope for children. Academic Pediatrics, 17(7), S123-S129.
- 27. Creta, A. M., & Gross, A. H. (2020). Components of an effective professional development strategy: The professional practice model, peer feedback, mentorship, sponsorship, and succession planning. Seminars in Oncology Nursing, 36(3), 151024. doi.org/10.1016/j. soncn.2020.151024.

FIGURES

- 1. Florida Kindergarten Readiness Screener (FLKRS). (2018). Results by District. Retrieved from http://www.fldoe.org/accountability/assessments/k-12-student-assessment/flkrs/
- 2. Early childhood brain development has lifelong impact. (2017, November). Arizona PBS. Retrieved from https://azpbs.org/2017/11/early-childhood-brain-development-lifelong/
- 3. Meloy, B., Gardner, M., & Darling-Hammond, L. (2019). Untangling the evidence on preschool effectiveness: Insights for policymakers. Palo Alto, CA: Learning Policy Institute.
- 4. Miami-Dade County. County Code §2-8.9, Living Wage for County Service Contracts. Effective October 1, 2020, to September 30, 2021. Retrieved from https://www.miamidade.gov/smallbusiness/library/reports/2020-2021-living-wage.pdf
- 5. U.S. Department of Education, Institute of Educational Sciences. National Assessment of Education Progress (NAEP). (n.d.). The Nation's Report Card. District Profiles. Retrieved from https://www.nationsreportcard.gov/profiles/districtprofile/overview/XI?cti=PgTab_OT&chort=1&sub=MAT&sj=XI&fs=Grade&st=MN&year=2019R3&sg=Gender:Male vs. Female&sgv=Difference&ts=Single Year&tss=2015R3-2019R3&sfj=NL
- 6. Graduation Alliance. (2017, March 6). The true cost of high school dropouts. [Blog post]. Retrieved from https://www.graduationalliance.com/2017/03/06/the-true-cost-of-high-school-dropouts/
- 7, 8 Florida Department of Children and Families.
- 9. Substance Abuse and Mental Health Services Administration & Office of the Surgeon General (2016). Chapter 3: Prevention programs and policies. In Facing addiction in America: The Surgeon General's report on alcohol, drugs, and health. Washington (DC): US Department of Health and Human Services. Retrieved from https://addiction.surgeongeneral.gov/sites/default/files/chapter-3-prevention.pdf
- 10. Center for the Study of Social Policy (2018). About strengthening families and the protective factors framework. Retrieved December 12, 2021, from https://cssp.org/our-work/projects/protective-factors-framework/
- 11. U.S. Census Bureau, American Community Survey.

All figures not numbered are based on The Children's Trust program data.

PHOTO CREDITS

Cover: Gregory Reed

P. 2: The Children's Trust

P. 4: Advocacy Network on Disabilities

P. 6: The Children's Trust

P. 9 (top): Prostock-studio/stock.adobe.com

P. 9 (bottom): Halfpoint/stock.adobe.com

P. 10: The Children's Trust

P. 13 (top): Advocacy Network on Disabilities

P. 13 (bottom): wavebreak3/stock.adobe.com

P. 14: Gregory Reed

P. 16: Karelnoppe/stock.adobe.com

P. 17: Studio Romantic/stock.adobe.com

P. 18: Rawpixel/stock.adobe.com

P. 19: Mexican American Council

P. 21: The Children's Trust

P. 22: Yakobchuk Olena/stock.adobe.com

P. 23: The Children's Trust

P. 25: smile/stock.adobe.com

P. 26: olly/stock.adobe.com

P. 27: Photo Courtesy of Lourdes Selma

P. 29: Advocacy Network on Disabilities

P. 30: The Children's Trust

P. 31: spiritofamerica/stock.adobe.com

P. 33: The Children's Trust

P. 35: darezare/stock.adobe.com

P. 36: The Underline

P. 37: fizkes/stock.adobe.com

P. 41: Opa-locka Community Development Corporation

P. 41: LotusHouse

END NOTES

HEADLINE COMMUNITY RESULTS & INDICATORS DATA SOURCES

- 1. Web-based Early Learning System (WELS) for Miami-Dade County. (n.d.). Retrieved from https://www.welsfoundation.org/
- 2. Professional Development Registry (PDR) for Miami-Dade County. (n.d.). Retrieved from https://www.flchild.com/programs-services/services-offered-by-the-forum/professional-development-registry/
- 3. US Census Bureau. (2020, March 30). American Community Survey Data. Retrieved from https://www.census.gov/programs-surveys/acs/data.html
- 4. Nicklaus Children's Hospital. (2018, December). PRC Child and Adolescent Health Needs Assessment. Retrieved from https://www.nicklauschildrens.org/NCH/media/docs/pdf/2018-PRC-Child-Adolescent-Health-Needs-Assessment-Nicklaus.pdf
- 5. Feeding America, Map the Meal Gap. (2021, July). Child Food Insecurity Rate. Retrieved from http://www.miamidadematters.org/index.php?module=indicators&controller=index&action=view&indicatorId=2108&localeId=414
- 6. Florida Dept of Children and Families, Child Welfare. (2020, May). Child abuse rate. Retrieved from http://www.miamidadematters.org/index.php?module=indicators&controller=index&action=view&indicatorId=183&localeId=414
- Florida Dept of Health, Hospital Discharge Data. (2018.). Injury data. Retrieved from http://miamidade.floridahealth.gov/programsand-services/wellness-programs/injury-and-violence-prevention/injury-data.html
- 8. Florida Dept of Education and Miami-Dade County Public Schools. (2021). Florida Standards Assessments report. Retrieved from https://www.fldoe.org/accountability/assessments/k-12-student-assessment
- 9. The Nation's Report Card. (2019). U.S. Dept of Education, Institute of Education Sciences, National Center for Education Statistics, National Assessment of Education Progress (NAEP). Retrieved from https://www.nationsreportcard.gov/ndecore/xplore/nde
- 10. Florida Dept of Health in Miami-Dade County. (2019). Guidelines and reports. Retrieved from http://www.floridahealth.gov/programs-and-services/childrens-health/school-health/reports-information.html
- 11. Florida Dept of Health, Bureau of Immunization. (n.d.) State immunization surveys. Retrieved from http://www.floridahealth.gov/statistics-and-data/immunization-coverage-surveys-reports/state-surveys.html
- 12. Centers for Disease Control and Prevention. (2020, August 20). Youth Risk Behavior Surveillance System Results. Retrieved from https://www.cdc.gov/healthyyouth/data/yrbs/results.htm
- 13. Florida Dept of Juvenile Justice. (2021, August 9). Delinquency Profile 2021. Retrieved from http://www.djj.state.fl.us/research/reports/reports-and-data/interactive-data-reports/delinquency-profile/delinquency-profile-dashboard
- 14. Florida Dept of Health. (2020). Florida Youth Tobacco Survey (FYTS) County Reports. Retrieved from http://www.floridahealth.gov/statistics-and-data/survey-data/florida-youth-survey/florida-youth-tobacco-survey/index.html.
- 15. Florida Dept of Children and Families, Child Welfare. (2022, January). Teen Birth rate. Retrieved from https://www.miamidadematters.org/indicators/index/view?indicatorId=430&localeId=414
- 16. Florida Department of Health. (2020). Death Count Query System. Retrieved from https://www.flhealthcharts.gov/FLQUERY_New/Death/Count
- 17. Centers for Disease Control and Prevention. (2019). WISQARS™ Web-based Injury Statistics Query and Reporting System. Retrieved from https://wisqars.cdc.gov/nonfatal-reports
- 18. Miami Dade County School Public Schools. (2020). Attendance, Movement, Mobility, and Suspensions report. Retrieved from http://oada.dadeschools.net/SchoolPerformanceData/SchoolPerformanceData.asp
- 19. University of Miami Healthy System, Jackson Health System, and Nicklaus Children's Hospital. (2020). Community Health Needs Assessment. Retrieved from https://umiamihealth.org/-/media/UHealth/CHNA/2020-chna-report-miami-dade-county-fl.ashx



fb.com/thechildrenstrust



fb.com/jamesrhaj



@childrenstrust



@jamesrhajl



@thechildrenstrust



@Jim.Haj



The Children's Trust of Miami-Dade County



James Haj



thechildrenstrust



Link Directly



childrenstrust



The Childrens Trust.org